SKILLEDTRADES^{BC}

PROGRAM OUTLINE

Gasfitter – Class B



The latest version of this document is available in PDF format on the SkilledTradesBC website $\underline{ www.skilledtradesbc.ca}$

To order printed copies of Program Outlines or learning resources (where available) for BC trades contact:

Crown Publications, Queen's Printer Web: www.crownpub.bc.ca Email: crownpub@gov.bc.ca Toll Free 1 800 663-6105

Copyright © 2017 SkilledTradesBC

This publication may not be modified in any way without permission of SkilledTradesBC

1

GASFITTER – CLASS B PROGRAM OUTLINE

APPROVED BY INDUSTRY SEPTEMBER 2017

Developed by SkilledTradesBC Province of British Columbia



Introduction

TABLE OF CONTENTS

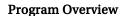
Section	on 1 INTRODUCTION	3
	Foreword	4
	Acknowledgements	5
	How to Use this Document	6
Section	on 2 PROGRAM OVERVIEW	8
	Program Credentialing Model	9
	Occupational Analysis Chart	10
	Training Topics and Suggested Time Allocation: Level 1	
	Training Topics and Suggested Time Allocation: Level 2	14
Sectio	on 3 PROGRAM CONTENT	16
	Level 1 Gasfitter - Class B	17
	Level 2 Gasfitter - Class B	
Section	on 4 ASSESSMENT GUIDELINES	112
	Assessment Guidelines - Level 1	
	Assessment Guidelines – Level 2	114
Section	on 5 TRAINING PROVIDER STANDARDS	115
	Facility Requirements	116
	Tools and Equipment	
	Reference Materials	119
	Instructor Requirements	120
Appe	endices	121
	Appendix A Required Tools and Equipment	122
	Appendix B Glossary of Acronyms	
	Appendix C Previous Contributors	125





Section 1 INTRODUCTION

Gasfitter - Class B





Foreword

The Gasfitter - Class B Program Outline is intended as a guide for instructors, apprentices, and employers of apprentices as well as for the use of industry organizations, regulatory bodies, and provincial and federal governments. It reflects updated standards based on British Columbia industry and instructor subject matter experts.

Practical instruction by demonstration and student participation should be integrated with classroom sessions. Safe working practices, even though not always specified in each operation or topic, are an implied part of the program and should be stressed throughout the apprenticeship.

This Program Outline includes a list of recommended reference textbooks that are available to support the learning objectives and the minimum shop requirements needed to support instruction.

The Program Outline was prepared with the advice and assistance of British Columbia industry and instructor subject matter experts and will form the basis for further updating of the British Columbia Gasfitter – Class B Program and learning resources.

Each competency is to be evaluated through the use of written examination in which the learner must achieve a minimum of 70% in order to receive a passing grade. The types of questions used on these exams must reflect the cognitive level indicated by the learning objectives and the learning tasks listed in the related competencies.

Achievement Criteria are included for those competencies that require a practical component. The intent of including Achievement Criteria in the Program Outline is to ensure consistency in training across training institutions in British Columbia. Their purpose is to reinforce the theory and to provide a mechanism for evaluation of the individual's ability to apply the theory to practice. It is important that these performances be observable and measurable and that they reflect the skills spelled out in the competency as those required as competent journeyperson. The conditions under which these performances will be observed and measured must be clear to the individual as well as the criteria by which the individual will be evaluated. The individual must also be given the level of expectation of success.

The performance spelled out in the Achievement Criteria is a suggested performance and is not meant to stifle flexibility of delivery. Training providers are welcome to substitute other practical performances that measure skills and attainment of the competency. Multiple performances may also be used to replace individual performances where appropriate.

Important Program Information:

Due to the high level of skill required in Math and Physics for the Gasfitter B program, industry and instructors **strongly advise apprentices to upgrade their Math and Physics skills** prior to registration for technical training in this program.

SAFETY ADVISORY

Be advised that references to the WorkSafe BC safety regulations contained within these materials do not/may not reflect the most recent Occupational Health and Safety Regulation (the current Standards and Regulation in BC can be obtained on the following website: http://www.worksafebc.com). Please note that it is always the responsibility of any person using these materials to inform him/herself about the Occupational Health and Safety Regulation pertaining to his/her work.



Acknowledgements

This Program Outline was prepared with the advice and direction of an industry steering committee convened initially by SkilledTradesBC (SkilledTradesBC). Members include:

- Michael Pizzolato, Cannepp (Canadian Engineered Products & Sales)
- Richard Doerksen, Apex Steel and Gas
- Glen Ohs, Corix Utilities
- Rob Marchiori, Ram Mechanical
- · Ray Bollinger, Just Mechanical
- Shane Richardson, Resilient Plumbing
- Paul Bach, PJB Mechcanical
- Kent O'Sullivan, Fortis BC
- Brad Wyatt, Technical Safety BC (formerly known as BC Safety Authority)

Industry and Instructor Subject Matter Experts retained to assist in the development of Program Outline content:

- Marty Old, TRU
- Brian Sweet, BCIT
- Rick Vanier, PVC
- Glen Ohs, Corix Utilities
- Rob Marchiori, Ram Mechanical
- Richard Doerksen, Apex Steel and Gas
- Michael Pizzolato, Cannepp (Canadian Engineered Products & Sales)
- Carl Kunic, Resilient Plumbing

Industry Subject Matter Experts and Instructors retained as outline reviewers:

- Marty Old, Marty Old Consulting
- Glen Ohs, Corix Utilities
- Brian Sweet, BCIT

Facilitators:

Angela Caughy

SkilledTradesBC would like to acknowledge the dedication and hard work of all the industry representatives appointed to identify the training requirements of the Gasfitter – Class B occupation.



How to Use this Document

This Program Outline has been developed for the use of individuals from several different audiences. The table below describes how each section can be used by each intended audience.

Section	Training Providers	Employers/ Sponsors	Apprentices	Challengers
Program Credentialing Model	Communicate program length and structure, and all pathways to completion	Understand the length and structure of the program	Understand the length and structure of the program, and pathway to completion	Understand challenger pathway to Certificate of Qualification
OAC	Communicate the competencies that industry has defined as representing the scope of the occupation	Understand the competencies that an apprentice is expected to demonstrate in order to achieve certification	View the competencies they will achieve as a result of program completion	Understand the competencies they must demonstrate in order to challenge the program
Training Topics and Suggested Time Allocation	Shows proportionate representation of general areas of competency (GACs) at each program level, the suggested proportion of time spent on each GAC, and percentage of time spent on theory versus practical application	Understand the scope of competencies covered in the technical training, the suggested proportion of time spent on each GAC, and the percentage of that time spent on theory versus practical application	Understand the scope of competencies covered in the technical training, the suggested proportion of time spent on each GAC, and the percentage of that time spent on theory versus practical application	NA
Program Content	Defines the objectives, learning tasks, high level content that must be covered for each competency, as well as defining observable, measurable achievement criteria for objectives with a practical component	Identifies detailed program content and performance expectations for competencies with a practical component; may be used as a checklist prior to signing a recommendation for certification (RFC) for an apprentice	Provides detailed information on program content and performance expectations for demonstrating competency	Allows individual to check program content areas against their own knowledge and performance expectations against their own skill levels
Training Provider Standards	Defines the facility requirements, tools and equipment, reference materials (if any) and instructor requirements for the program	Identifies the tools and equipment an apprentice is expected to have access to; which are supplied by the training provider and which the student is expected to own	Provides information on the training facility, tools and equipment provided by the school and the student, reference materials they may be expected to acquire, and minimum qualification levels of program instructors	Identifies the tools and equipment a tradesperson is expected to be competent in using or operating; which may be used or provided in a practical assessment



Section	Training Providers	Employers/ Sponsors	Apprentices	Challengers		
Assessment Guidelines	Understand the relative weightings of various competencies of the occupation on which assessment is based	Understand the relative weightings of various competencies of the occupation on which assessment is based	Understand the relative weightings of various competencies of the occupation on which assessment is based	Understand the relative weightings of various competencies of the occupation on which assessment is based		
Appendix – Glossary of Terms	Defines program specific terms					



Section 2 PROGRAM OVERVIEW

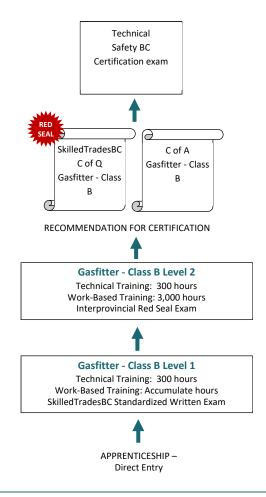
Gasfitter - Class B



Program Credentialing Model

Gasfitter - Class B

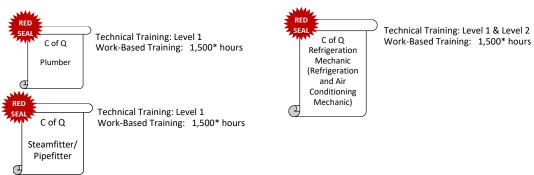
C of Q = Certificate of Qualification C of A = Certificate of Apprenticeship WBT = Work-Based Training



CROSS-PROGRAM CREDITS

Individuals who hold the credentials listed below are entitled to receive partial credit toward the completion requirements of this program

Please note: Certifications obtained outside of British Columbia may not be eligible for the same credit towards certification in this trade. Please contact SkilledTradesBC to verify the Cross-Program Credits applicable to out-of-province certifications



^{*}Individuals who are holders of more than one of these credentials will only be awarded credit for 1,500 hours total



Occupational Analysis Chart

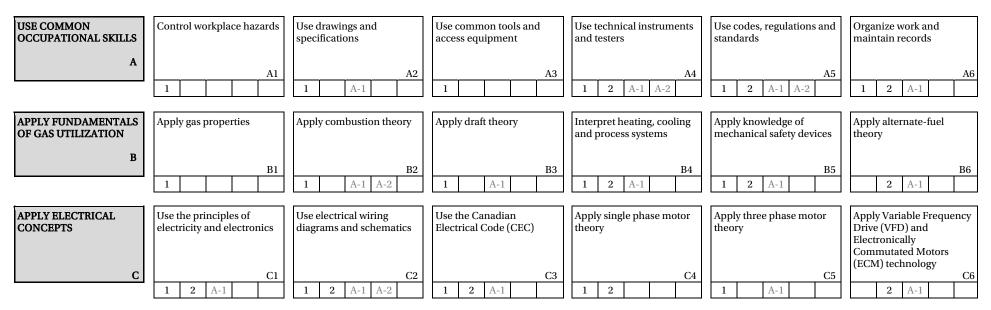
GASFITTER - CLASS B

Gasfitters – Class B design, install, test, adjust, maintain and repair lines, appliances, equipment and accessories in various sectors. Fuels may include natural gas, manufactured gas, liquefied petroleum gas, digester gas, landfill gas, biogas or a mixture or dilution of any of these gases and Hydrogen. Appliances and equipment include those that do not exceed 400 000 Btuh (British Thermal Units per hour) or 120 kW (kilowatts) such as boilers, burners, makeup air units, furnaces, process burners, and various other gas-fired equipment.

Note: To work in this trade in BC, it is also necessary to pass the relevant Technical Safety BC (TSBC) Gasfitter - Class B certification exam to achieve the TSBC Gasfitter - Class B Certificate of Qualification or "license." For more information, please visit the <u>TSBC website</u>

Gasfitters – Class A design, install, test, adjust, maintain and repair lines, appliances, equipment and accessories in various sectors. Fuels may include natural gas, manufactured gas, liquefied petroleum gas, digester gas, landfill gas, biogas or a mixture or dilution of any of these gases and Hydrogen. Appliances and equipment include those exceeding 400 000 Btuh (British Thermal Units per hour) or 120 kW (kilowatts) such as boilers, burners, makeup air units, furnaces, process burners, and various other gas-fired equipment.

Gas B = Level 1.2; Gas A = Level A-1, A-2





	Apply wiring practices	Troubleshoot electrical circuits	Apply communication and networking technology				
	C7 1 2 A-1	C8 2 A-1	C9 2 A-1 A-2				
PLAN GAS-FIRED APPLIANCE SYSTEM INSTALLATIONS	Size piping and tubing systems	Select regulators, valves, and valve train components	Plan propane system installations	Size venting systems	Size air supply systems	Select gas-fired appliances	
D	D1 A-1	D2 1 2 A-1 A-2	D3 2 A-1	D4	D5 2 A-1	D6	
	Select burners	Select flame safeguards	Select combustion, safety and operating controls	Select electrical components	Select automation and instrumentation control systems	Plan a project	
	D7	D8 1 2 A-1	D9 2 A-1	D10 1 A-1	D11 2 A-2	D12 1 2 A-1 A-2	
INSTALL GAS-FIRED SYSTEMS			Install LPG, LNG, CNG, vaporizing and mixing	Install venting systems	Install air supply systems	Install draft control systems	
		components	systems				
Е	E1	Components	Systems E3	E4 2 A-1	E5 1 2 A-1	E6 2 A-1	
Е		E2	E3				
Е	1	E2 1 2 A-1	E3 2 A-1 Install combustion, safety	Install automation and instrumentation control	1 2 A-1 Install boilers and ancillary	2 A-1 Install air heating appliances and	
COMMISSION GAS- FIRED APPLIANCES AND EQUIPMENT	Install burners E7	E2 1 2 A-1 Install flame safeguards E8	E3 2 A-1 Install combustion, safety and operating controls E9	Install automation and instrumentation control systems	1 2 A-1 Install boilers and ancillary equipment	2 A-1 Install air heating appliances and equipment E12	



	Commission furnaces and ovens	Program temperature, pressure and operating controls	Program combustion control systems	Program PLCs	Commission draft control systems	Training and handover of gas-fired equipment		
	F7 2 A-2	F8 2 A-2	F9 A-2	F10 A-2	F11 A-2	F12		
MAINTAIN AND SERVICE GAS-FIRED APPLIANCES AND EQUIPMENT	Service gas distribution systems			Maintain gas-fired appliances	Maintain gas-fired refrigeration equipment	Service fuel/air delivery systems		
G	G1 2 A-2	G2 A-2 A-2	G3 A-2	G4 A-2 A-2	G5 A-2 A-2	G6 A-2		
	Service and repair control systems	Repair and replace furnace refractory	Decommission and disconnect gas-fired appliances and equipment					
	G7 2 A-2	G8 A-1	G9 A-2					



Training Topics and Suggested Time Allocation: Level 1

GASFITTER - CLASS B - LEVEL 1

% of Time Allocated to:

		% of Time	Theory	Practical	Total
Line A	Use Common Occupational Skills	20%	85%	15%	100%
A1	Control workplace hazards		✓		
A2	Use drawings and specifications		\checkmark	\checkmark	
A3	Use common tools and access equipment		\checkmark	\checkmark	
A4	Use technical instruments and testers		\checkmark	\checkmark	
A5	Use codes, regulations, and standards		\checkmark	\checkmark	
A6	Organize work and maintain records		✓	✓	
Line B	Apply Fundamentals of Gas Utilization	14%	90%	10%	100%
B1	Apply gas properties		\checkmark		
B2	Apply combustion theory		\checkmark		
B3	Apply draft theory		\checkmark	\checkmark	
B4	Interpret heating, cooling and process systems		\checkmark		
B5	Apply knowledge of mechanical safety devices		✓	✓	
Line C	Apply Electrical Concepts	24%	85%	15%	100%
C1	Use the principles of electricity and electronics		\checkmark		
C2	Use electrical wiring diagrams and schematics		\checkmark	\checkmark	
C3	Use the Canadian Electrical Code (CEC)		\checkmark		
C4	Apply single phase motor theory		\checkmark		
C5	Apply three phase motor theory		\checkmark		
C7	Apply wiring practices		✓	✓	
Line D	Plan Gas-Fired Appliance System Installations	24%	80%	20%	100%
D1	Size piping and tubing systems		\checkmark	\checkmark	
D2	Select regulators, valves, and valve train components		\checkmark		
D6	Select gas-fired appliances		\checkmark		
D7	Select burners		\checkmark		
D8	Select flame safeguards		\checkmark		
D10	Select electrical components		\checkmark	\checkmark	
D12	Plan a project		✓	✓	
Line E	Install Gas-Fired Systems	14%	100%	0%	100%
E1	Install piping and tubing systems		✓		
E2	Install regulators, valves, and valve train components		\checkmark		
E5	Install air supply systems		✓		
Line F	Commission Gas-Fired Appliances and Equipment	4%	90%	10%	100%
F1	Commission fuel/air delivery systems		✓	✓	
	Total Percentage for Gasfitter – Class B Level 1	100%			



Training Topics and Suggested Time Allocation: Level 2

GASFITTER - CLASS B - LEVEL 2

% of Time Allocated to:

		% of Time	Theory	Practical	Total
Line A	Use Common Occupational Skills	8%	90%	10%	100%
A4	Use technical instruments and testers		✓		
A5	Use codes, regulations, and standards		\checkmark		
A6	Organize work and maintain records		✓		
Line B	Apply Fundamentals of Gas Utilization	8%	85%	15%	100%
B4	Interpret heating, cooling and process systems		\checkmark		
B5	Apply knowledge of mechanical safety devices		\checkmark	\checkmark	
B6	Apply alternate-fuel theory		✓	✓	
Line C	Apply Electrical Concepts	24%	80%	20%	100%
C1	Use the principles of electricity and electronics		\checkmark		
C2	Use electrical wiring diagrams and schematics		\checkmark	\checkmark	
C3	Use the Canadian Electrical Code (CEC)		\checkmark		
C4	Apply single phase motor theory		\checkmark		
C6	Apply Variable Frequency (VFD) and Electronically Commutated Motors (ECM) technology		✓		
C7	Apply wiring practices		\checkmark		
C8	Troubleshoot electrical circuits		\checkmark		
C9	Apply communication and networking technology		✓		
Line D	Plan Gas-Fired Appliance System Installations	24%	100%	0%	100%
D2	Select regulators, valves, and valve train components		\checkmark		
D3	Plan propane system installations		\checkmark		
D4	Size venting systems		\checkmark		
D5	Size air supply systems		\checkmark		
D6	Select gas-fired appliances		\checkmark		
D7	Select burners		\checkmark		
D8	Select flame safeguards		\checkmark		
D9	Select combustion, safety and operating controls		\checkmark		
D11	Select automation and instrumentation control systems		\checkmark		
D12	Plan a project		✓		
Line E	Install Gas-Fired Systems	16%	100%	0%	100%
E2	Install regulators, valves and valve train components		\checkmark		
E3	Install LPG, LNG, CNG vaporing and mixing systems		\checkmark		
E4	Install venting systems		\checkmark		
E5	Install air supply systems		\checkmark		
E6	Install draft control systems		\checkmark		
E10	Install automation and instrumentation control systems		\checkmark		
E11	Install boilers and ancillary equipment		\checkmark		
E12	Install air heating appliances and equipment		\checkmark		



% of Time Allocated to:

		% of Time	Theory	Practical	Total
Line F F1 F2 F3 F4 F5 F7	Commission Gas-Fired Appliances and Equipment Commission fuel/air delivery systems Perform appliance start-up procedures Interpret gas metering devices Perform combustion analysis Commission boilers and ancillary equipment Commission furnaces and ovens Program temperature, pressure and operating controls	16%	50% ✓ ✓ ✓ ✓ ✓	50% ✓ ✓	100%
F11	Commission draft control systems		\checkmark		
F12	Training and handover of gas-fired equipment		✓		
Line G	Maintain and Service Gas-Fired Appliances and Equipment	4%	100%	0%	100%
G1	Service gas distribution systems		✓		
G2	Service gas burners and ancillary equipment		\checkmark		
G3	Maintain boilers and ancillary equipment		\checkmark		
G4	Maintain gas-fired appliances		\checkmark		
G5	Maintain gas-fired refrigeration equipment		\checkmark		
G6	Service fuel/air delivery systems		\checkmark		
G7	Service and repair control systems		\checkmark		
G9	Decommission and disconnect gas-fired appliances and equipment		√		
	Total Percentage for Gasfitter – Class B Level 2	100%			



Section 3 PROGRAM CONTENT

Gasfitter - Class B



Level 1 Gasfitter – Class B



Line (GAC): A USE COMMON OCCUPATIONAL SKILLS

Competency: A1 Control workplace hazards

Objectives

To be competent in this area, the individual must be able to:

- Assess and manage workplace hazards.
- Apply OHS regulations and WorkSafe BC standards.
- Use WHMIS.

LEARNING TASKS

1. Describe common workplace hazards

_

CONTENT

- Short term hazards
 - Confined space
 - o Elevations
 - Electrical
 - Compressed gas
 - o Explosive material (dust)
 - Air quality
- · Long term hazards
 - Respiratory disease
 - o Repetitive strain injuries
 - o Hearing loss
 - Chemical exposure
- Constant awareness of surroundings
 - Safe attitude
 - Housekeeping
 - Site conditions

2. Manage workplace hazards

- WHMIS
- TDG
- OHS regulation
- WorkSafe BC standards
- Personal Protective Equipment (PPE)
- Emergency shutoffs
- Fire prevention
- Chemical hazard response
 - Eye wash facilities
 - o Emergency shower
- Evacuation plan
 - Marshalling/mustering areas
 - Emergency exits
 - Emergency contact/phone numbers
- Understanding of system operation
 - Components requiring lock-out
 - Indentification requirements



LEARNING TASKS

CONTENT

- Situations where lock-out is required
- Lock-out equipment
 - o Chains
 - o Tags
 - o Locks
 - Blind flanges
 - Spectacle

Achievement Criteria - (Workplace)

Performance The learner is aware of WHMIS and that it is a required certification.

Conditions To be assessed in the workplace.

Criteria Tasks must be performed within specifications and time frames acceptable to industry.



Line (GAC): A USE COMMON OCCUPATIONAL SKILLS

Competency: A2 Use drawings and specifications

Objectives

To be competent in this area, the individual must be able to:

• Interpret drawings and specifications.

LEARNING TASKS

1. Describe types of drawings

- 2. Read drawings
- 3. Interpret specifications

- Isometric
- Orthographic
- Process Flow Diagrams (PFD)
- Piping and Instrumentation Diagrams (P & ID)
- Sectional drawings
- Detail drawings
- Symbols
- Legends
- Scale
- Manufacturer's specifications
 - Appliance rating plates
 - Installation clearances



Line (GAC): A USE COMMON OCCUPATIONAL SKILLS

Competency: A3 Use common tools and access equipment

Objectives

To be competent in this area, the individual must be able to:

- Use and maintain hand and power tools.
- Use cutting, soldering and brazing equipment.

LE	Δ.	D	N	TN	×Τ	\mathbf{c}	т	Δ	CE	c
LE	м	ĸ	IN		٧ı	lΤ		м	лс	c

- 1. Use and maintain hand and power tools
- 2. Use access equipment
- 3. Use cutting, soldering and brazing equipment
- 4. Describe rigging and hoisting equipment

- Trade specific hand and power tools
 - See tools and equipment list in appendix
- Ladders
- Platforms
- Lifts
- Safety
- Oxy-acetylene equipment
- Air acetylene equipment
- Maintenance/storage
- Safety
- Selection
 - o Tirfors
 - o Genie lift
 - o Slings
 - o Shackles
- Ratings
- Inspection
- Storage and maintenance



Line (GAC): A USE COMMON OCCUPATIONAL SKILLS

Competency: A4 Use technical instruments and testers

Objectives

To be competent in this area, the individual must be able to:

- Describe pressure measuring tools.
- Interpret pressure readings.
- Use U-tube manometers.
- Use electrical testing meters to test voltage, amperage, resistance, and continuity.

LEARNING TASKS

1. Use Pascal's theory of pressure and force

2. Describe pressure measuring tools

3. Use manometers and mechanical gauges

Interpret pressure readings

ъ

- Pounds
- Pounds per square inch (psig)
- Pascal (Pa)
 - o KiloPascal (kPa)
- Inches of water column (in WC)
- Inches of mercury (in Hg)
- Ounces per square inch (OSI)
- Bar
- Total force
- Manometers
 - Types
 - Digital
 - Slack tubed
 - Incline
 - o Filing
 - o Fluids
 - Calibration
 - Differential
- Mechanical gauges
 - o Bourdon tube
 - Compound
 - Magnehelic gauge
- Gas pressures
 - Standing line pressures
 - Operating line pressures
 - Gauge pressures
 - Absolute pressures
 - Conversion between different pressures
- Diagnostics
 - Pressure tests
 - Leak detection
- Code B149.1



5.

6.

7.

8.

Program Content Level 1

LEARNING TASKS

Describe temperature measuring instruments

Use temperature measuring instruments

Describe electrical testing meters

Use electrical test meters

Use combustible gas indicator (CGI)

- Manufacturer's specifications
- Diagnostics
 - Pressure tests
 - Leak detection
- Tightness of closure
- Thermometer
- Pyrometer
- Thermocouple
- Thermistor
- Scales
- Calibration
- Check readings
- Applications
- Types
 - o Multi-meter
 - o Ammeter
 - o Ohm-meter
 - Volt-meter
 - o Micro-ammeter
 - o Milli-ammeter
- Check voltage
- Check current
- Check resistance
- Check for continuity
- Types
 - o Electronic
 - o Laser
 - Draeger
 - > Flame ionization
- Applications



Line (GAC): A USE COMMON OCCUPATIONAL SKILLS

Competency: A5 Use codes, regulations, and standards

Objectives

To be competent in this area, the individual must be able to:

- Interpret B149.1 sections 1, 2, 3, 4, 6, Annex A & B.
- Interpret the Safety Standards Act, Safety Standards General Regulation and Gas Safety Regulation.

LEARNING TASKS

- 1. Describe code implications
- 2. Describe the B149 Gas Code series

3. Interpret Sections of the B149.1 Gas Code

4. Use Gas Regulations

- Design
- Planning
- Installation
- Maintenance
- Decommissioning
- B149.1, B149.2, B149.3
- Layout
- Sections
- Contents
- Index
- Annexes
- Tables
- Definitions
- Scope
- Revisions
- Scope
- Reference Publications
- Definitions
- General
- Piping and Tubing Systems, Hose, and Fittings
- Annexes A & B
- Role of Technical Safety BC (formally known as BC Safety Authority)
- Safety Standards Act
- Safety Standards General Regulation
- Gas Safety Regulation
- Permits
- Notification of Completetion
- Approvals
- Variations to the National Gas Code
- Bulletins, Directives and Safety Orders



Line (GAC): A USE COMMON OCCUPATIONAL SKILLS

Competency: A6 Organize work and maintain records

Objectives

To be competent in this area, the individual must be able to:

- Describe information contained in manufacturer and supplier documentation.
- Describe how to source manufacturer's documentation.
- Describe record management.

LEARNING TASKS

 Describe information contained in manufacturer and supplier documentation

- 2. Describe how to source manufacturer's documentation
- 3. Describe record management

- Installation instructions and requirements
- Operation and maintenance manuals
- Product specifications
 - o Certification agencies
- Warranty information
- Appliance rating plates
- Manufacturer's web-sites
- Contact manufacturer
- Local agencies
- Paper based filing
- Electronic filing
- Service reports
- Invoices
- Time sheets
- Purchase orders
- Vehicle logs
- Maintenance logs
- Inventory
- Permits
- Statements of completion



Line (GAC): B APPLY FUNDAMENTALS OF GAS UTILIZATION

Competency: B1 Apply gas properties

Objectives

To be competent in this area, the individual must be able to:

- Describe the characteristics of hydrocarbon gases.
- · Apply gas laws.

LEARNING TASKS

1. Describe characteristics of hydrocarbon gases

- 2. Describe the factors that affect volumes and pressures and velocities
- 3. Apply gas laws

- Substances
 - Elements
 - Compounds
 - o Mixtures
- Density
- Specific gravity
- Buoyancy
- Chemistry
- Heat value
- Flow characteristics
- Ignition and flame temperatures
- Flame speeds
- Odourant
- Limits of flammability
- Boyle's Law
- Charles Law
- Gay-Lusac's Law
- Combined Gas Law
- Bernoulli's principle
- Boyle's Law
- Charles Law
- Gay-Lusac's Law
- Combined Gas Law
- Temperatures
 - Kelvin
 - o Rankine
- Pressures
 - o Absolute



Line (GAC): B APPLY FUNDAMENTALS OF GAS UTILIZATION

Competency: B2 Apply combustion theory

Objectives

To be competent in this area, the individual must be able to:

- Describe methods of combustion air supply.
- Calculate air requirements and products of combustion.

LEARNING TASKS

1. Describe the chemistry of combustion

2. Calculate air requirements and products of combustion

- Requirements for combustion
- Products of combustion
- Stoichiometric combustion
- Complete combustion
- Incomplete combustion
- Combustion yield formula
- Air requirements
 - Combustion
 - Primary
 - o Secondary
 - o Excess
 - o Dilution
 - o Total
- Products of combustion
 - o CO2
 - o H2O
 - o O2
 - o N2



Line (GAC): B APPLY FUNDAMENTALS OF GAS UTILIZATION

Competency: B3 Apply draft theory

Objectives

To be competent in this area, the individual must be able to:

- Describe draft.
- Describe the building as a system.

LEARNING TASKS

1. Describe draft

2. Describe the building as a system

- Natural draft
 - Buoyancy
 - Temperature
 - o Height
- Terms
 - Stack effect
 - o Stack draft
 - Natural draft
 - Chimney effect
- Mechanical draft
- Negative air pressure
- Exhaust equipment
- Air supply equipment
- Building envelope
- Building ventilation
 - o Air exchange equipment
- Regional location
- Type of building
- Code requirements
 - o B149.1
 - Building Code



Line (GAC): B APPLY FUNDAMENTALS OF GAS UTILIZATION

Competency: B4 Interpret heating, cooling and process systems

Objectives

To be competent in this area, the individual must be able to:

- Perform process heat load calculations.
- Describe the operation of hydronic heating systems.
- Describe the operation of residential forced air systems.

LEARNING TASKS

1. Describe the properties of matter

- 2. Describe methods of heat transfer
- 3. Describe process heat calculations
- 4. Perform process heat load calculations for liquids, solids and air
- 5. Calculate volumetric thermal expansion
- 6. Describe the operation of residential hydronic heating systems

- States (Phases)
 - Solids
 - o Liquids
 - Gases
- Changes of state
 - Physical
 - o Chemical
- Conduction
- Convection
- Radiation
- Sensible, latent & specific heat
- British thermal unit (Btu)
- KiloWatts (kW)
- Sensible, latent & specific heat
- British thermal unit (Btu)
- KiloWatts (kW)
- · Expansion coefficients
- Temperature
 - \circ ΔT
- Volume
- Purpose
- Volumetric thermal expansion
 - Expansion coefficients
 - Temperature
 - ΔT
 - o Volume
- Components
 - Expansion tank
 - Mixing valves
 - Air separator
 - o Zone headers
 - o Zone valves
 - Pumps



LEARNING TASKS

CONTENT

- o Temperature indicators
- o Air vents
- Feed water
- Water treatment
- Piping system configurations
 - o Zoning
 - Supply water
 - Return water
 - o Balancing
 - o High-temperature
 - Low-temperature
 - o Mixing
- Heating and cooling generating equipment
 - Boilers
 - High mass
 - Low mass
 - Fire tube
 - Water tube
 - Heat pumps
 - o Heat exchangers
 - Plate
 - Tube and shell
 - o Solar panels
- Process Flow Diagrams (PFD)
- Controls
- Heat transfer units
- Safety considerations
- Purpose
- Components
- Ducting configurations
 - Supply air
 - o Return air
 - Zoning
- Controls
- Balancing

7.

systems

Describe the operation of residential forced air



Line (GAC): B APPLY FUNDAMENTALS OF GAS UTILIZATION

Competency: B5 Apply knowledge of mechanical safety devices

Objectives

To be competent in this area, the individual must be able to:

Describe mechanical safety devices.

LEARNING TASKS

1. Describe Mechanical Safety Devices

- Pressure relief valves
- Temperature relief valves
- Safety valves
 - o Pop Safety (PSV)
- Safety Relief valves (SRV)
- Ratings
- Vacuum relief



Line (GAC): C APPLY ELECTRICAL CONCEPTS

Competency: C1 Use the principles of electricity and electronics

Objectives

To be competent in this area, the individual must be able to:

- Describe electrical concepts.
- Solve simple problems using Ohm's and Kirchhoff's Laws.
- Describe single phase and three phase power supplies.
- Identify transformers.

LEARNING TASKS

1. Describe the fundamentals of electricity

- Basic principles
 - Atomic theory
 - Electron flow
 - o Conductors insulators
 - Kinds of electricity
 - AC current
 - DC current
 - Static electricity
 - o Cathodic protection
 - Anode
 - Cathode
- Properties of wire
 - Resistance
 - o Calculating resistance
 - Effect of temperature
 - Types of wires and cables
- Electrical sources
 - o AC
- Single phase
- Three phase
- o DC
- Parts of a circuit
 - o Source
 - o Switch
 - o Load
- DC circuits and measurements
 - o Ohm's Law
 - Measurement of voltage and amperage
 - Resistors in parallel and series
 - Power and energy
 - Closing and opening DC circuits
- AC circuits and measurements
 - Inductance



3.

Program Content Level 1

LEARNING TASKS

Use laws and formulas

Describe single phase power characteristics

Describe three phase power characteristics

- o AC amperage
- o Resistance
- o Impedance
- o Capacitance
- Power factor
- Fundamentals of magnetism
 - Natural and artificial magnets
 - o Magnetic fields
 - Strength of field
 - Force on two wires
- Permeablility
- Ohm's Law
- Kirchoff's Law
- Solve simple problems
- AC power distribution
 - Generation and transmission
 Voltage drop
 - Step-down transformer
- Power available
- Single phase power supply
 - o 3-wire, dual voltage
- Circuit protection
 - o Fuses
 - Circuit breakers
- AC power distribution
 - Generation and transmission
 - O Voltage drop
 - Step-down transformer
- Power available
- Three phase power supply
 - o Delta
 - o Wye
- Type of transformers
 - o Step-up
 - Step-down
 - o Isolation
- Primary winding
- · Secondary winding
- Tappings



Line (GAC): C APPLY ELECTRICAL CONCEPTS

Competency: C2 Use electrical wiring diagrams and schematics

Objectives

To be competent in this area, the individual must be able to:

- Identify electrical diagrams.
- Sketch a series and parallel circuit.
- Analyze simple circuits.
- Describe appliance circuits.

LEARNING TASKS

1. Identify electrical diagrams

- 2. Sketch a circuit
- 3. Analyze simple circuits

4. Describe appliance circuits

- Types of diagrams
 - o Ladder
 - o Schematic
 - o Pictorial
 - o Wiring
- Symbols used in schematic diagrams
- Read schematics
 - o Identifying components
 - Determining function of circuit
 - o Identifying control circuits
 - Parallel circuits
 - Series circuits
- Apply circuit diagrams
 - o Troubleshooting techniques
- Parallel circuit
- Series circuit
- Safety
 - o Lock out and fuse removal
 - o First aid for electrical shock
- Test circuits
 - Voltage test
 - o Amperage test
 - o Resistance test
 - Continuity test
- Analyze readings
 - Compare to manufacturer's data
 - Compare to previous readings
 - Compare to expected data
 - Reasons for unexpected readings
- Transformer
- Limit/Safety
- Pump/fan
- Control



APPLY ELECTRICAL CONCEPTS Line (GAC): C

Competency: **C3** Use the Canadian Electrical Code (CEC)

Objectives

To be competent in this area, the individual must be able to:

- Interpret the Canadian Electrical Code Part 1.
- Interpret the Electrical Safety Regulations.

LEARNING TASKS

Describe the Canadian Electrical Code Part 1

- 2. Interpret the Electrical Safety Regulations
- 3. Size conductors
- 4. Describe wiring installation
- Describe grounding and bonding techniques 5.

- Section
 - 0,2,4,8,10,12 0
 - Appendix B 0
 - Appendix D
- Technical Safety BC (formerly BC Safety Authority (BCSA))
- Section 4 CEC
- Section 12 CEC
- Section 10 CEC



Line (GAC): C APPLY ELECTRICAL CONCEPTS

Competency: C4 Apply single phase motor theory

Objectives

To be competent in this area, the individual must be able to:

• Describe single phase motors.

LEARNING TASKS

- 1. Identify motor components
- 2. Describe characteristics and operation of single phase motors

- Types of components
- AC theory
 - o Electromagnetic theory
 - Induction motors



Line (GAC): C APPLY ELECTRICAL CONCEPTS

Competency: C5 Apply three phase motor theory

Objectives

To be competent in this area, the individual must be able to:

• Describe three phase motors.

LEARNING TASKS

1. Describe three phase motors

- Three phase supplies
 - o Delta supply
 - o Wye (Y) supply
- Characteristics
- Components
- Operation



Line (GAC): C APPLY ELECTRICAL CONCEPTS

Competency: C7 Apply wiring practices

Objectives

To be competent in this area, the individual must be able to:

- Describe wiring components.
- Describe conductor installation.
- Describe wire termination.

LEARNING TASKS

1. Describe wiring components

- 2. Describe conductor installation
- 3. Describe wire termination

- Wire types
 - o Solid
 - o Stranded
 - Connection types
 - Wire nuts
 - o Crimp
 - o Solder
 - Terminal strips/lug
 - o Heat shrink sleeve
- Conduit types
 - o Metal conduit
 - Rigid metal conduit
 - Galvanized conduit
 - o Non-metallic conduit
 - o Flexible conduit
- Fasteners
- Junction box
- Cutting of flexible conduit
- Wire insulation removal
- Wire nuts
- Wire nuts
- Junction box
- Terminal strips/lug
- Mechanically secure
- Heat shrink sleeve



Line (GAC): D PLAN GAS-FIRED APPLIANCE SYSTEM INSTALLATIONS

Competency: D1 Size piping and tubing systems

Objectives

To be competent in this area, the individual must be able to:

- Describe piping, tubing and hoses.
- Size piping and tubing systems.

LEARNING TASKS

Describe factors that affect fluid flow in a piping system

2. Describe natural gas fuel distribution systems

3. Describe piping, tubing and hoses

- Laminar flow
- Turbulent flow
- Specific gravity
- Pressure drop
- Velocity
- Size
- Piping material
- Fittings
- Utility provider
 - o Gas well
 - Transmission line
 - o Compressor station
 - o City gate station
 - o District regulator station
 - o Distribution regulator
 - o Gas main
 - o Gas service
 - o Service stop (valve)
 - o Service regulator
 - o Meter
- Consumer
 - o Gas supply or building line
 - o Branch line
 - o Drop line
 - o Riser
 - o Drip or dirt pocket
 - o Extension
- Gas pressures
 - o High
 - o Low
- Types
 - o Black iron pipe
 - Copper tubing
 - PE piping
 - Tracer wire



LEARNING TASKS

1. Size piping and tubing systems

- Corrugated stainless steel tubing (CSST)
- o Hoses
- o Flexible connectors
- Schedules and grades
- Pressure ratings
- Nominal sizes
- Protective coatings
- Cathodic protection
- Identification markings
- Types
 - o Black iron pipe
 - o Copper tubing
 - Corrugated stainless steel tubing (CSST)
- Pressures
 - o Low pressure
 - o 2 psig (14 kPa)
 - High pressure
- Sizing factors
 - o Appliance Rating
 - o Distance
 - $\circ \quad \text{Allowable pressure drop} \\$
 - o Piping or tubing type
 - Type of gas
 - > Fittings
- Code requirements
- Procedures



Line (GAC): D PLAN GAS-FIRED APPLIANCE SYSTEM INSTALLATIONS

Competency: D2 Select regulators, valves, and valve train components

Objectives

To be competent in this area, the individual must be able to:

- Select valves.
- Describe the operation of gas valve trains for appliances rated at 400 MBH or less.
- Describe the purpose and operation of gas pressure regulators.

LEARNING TASKS

Describe manual valves

2. Describe automatic gas valves

3. Describe pressure regulators

- Types
 - o Plug valves
 - o Butterfly
 - o Ball valves
 - Needle valves
- Construction
- Operation
- Pressure markings and ratings
- Maintenance
- Electric
 - o Solenoid
 - o Diaphragm
 - o Combination
 - o Single stage
 - o Two stage
 - o Modulating
 - Pilot safety
 - Safety shut off
- Non-electric
 - o Rod and tube
 - > Hydraulic
- Types
 - o Appliances
 - o Line pressure
 - o Service
 - Direct operated
- Operating elements
 - Loading
 - Measuring
 - o Restricting
- Pressure adjustment
 - o Gas line
 - o Manifold
- Parts



LEARNING TASKS

4. Describe gas valve train for appliances 400 MBH or less

5. Describe the operation of a gas valve train

- Operating principles
- Applications
- Regulators
- Gas valves
- Manual valves
 - o A-cock
 - o B-cock
 - o Test firing
- Flow control
- Electric valves
 - o Solenoid
 - o Diaphragm
 - o Combination
- Non-electric valves
 - o Rod and tube
 - o Hydraulic
- Pilot safety valve
- Regulators



Line (GAC): D PLAN GAS-FIRED APPLIANCE SYSTEM INSTALLATIONS

Competency: D6 Select gas-fired appliances

Objectives

To be competent in this area, the individual must be able to:

• Describe gas-fired appliances.

LEARNING TASKS

1. Describe gas-fired appliances

- Types
 - Boilers
 - Hot water
 - Steam
 - High mass
 - Low mass
 - o Direct fired make-up air heaters
 - o Direct vent appliances
 - Decorative appliances
 - Fireplace
 - Fire pit
 - o Furnaces
 - o Radiant heaters
 - Low intensity
 - High intensity
 - Ranges and/or Commercial cooking equipment
 - o Rooftop units
 - o Unit heaters
 - Water heaters
 - Tankless
 - Storage type
 - o Gas fired refrigerators
- Characteristics
 - Appliance design
 - Direct-fired
 - Indirect-fired
- Applications
- Approval agencies



Line (GAC): D PLAN GAS-FIRED APPLIANCE SYSTEM INSTALLATIONS

Competency: D7 Select burners

Describe atmospheric burners

Objectives

To be competent in this area, the individual must be able to:

- Describe burners.
- Describe the operation of atmospheric burners.
- Describe burner orifices.

LEARNING TASKS

Describe burners

CONTENT

- Terminology
 - Turndown
 - o High fire
 - o Low fire
 - o Modulation
 - o Port loading
- Types
 - Forced draft
 - o Fan assisted
 - o Atmospheric
 - o Insperating
 - Asperating
- Gas Properties
- Flame Characteristics
 - Aerated
 - Oxidizing
 - Carbonizing
 - Neutral
 - Non-aerated
 - o Bunsen
 - o Luminous
 - Impingment
 - o Flame retention
- High installations
- Pilot
- Continuous
- Intermittent
- Interrupted
- Types
 - Main burners
 - o Pilot burners
- Parts
 - o Burner port
 - Mixing tube

2.



LEARNING TASKS

3. Describe burner orifices

- o Burner head
- Operation
 - Venturi effect (Bernoulli's principle)
 - o Primary air control
 - Fuel control
- Application
- Types
 - o Plug
 - o Cap
 - o Adjustable
- Sizing
 - o Tables
 - o Calculations
 - Orifice flow formula
 - o Drilling
- Drill index



Line (GAC): D PLAN GAS-FIRED APPLIANCE SYSTEM INSTALLATIONS

Competency: D8 Select flame safeguards

Objectives

To be competent in this area, the individual must be able to:

- Describe flame detectors.
- Describe the operation of standing pilot/thermocouple systems.

LEARNING TASKS

Describe flame detectors

- Thermocouple
- Thermopile
- Flame rectification (flame rod)
- Pilot types
 - Continuous
 - Intermittent
 - Interrupted

- 2. Describe ignition systems
- 3. Describe standing pilot/thermocouple systems
- Pilot
- Wiring circuit
- Sequence of operation
- Applications



Line (GAC): D PLAN GAS-FIRED APPLIANCE SYSTEM INSTALLATIONS

D10 Select electrical components Competency:

Objectives

To be competent in this area, the individual must be able to:

Describe switches.

Install relays.

LEARNING TASKS	
LEADINING LASKS	

Describe switches

1.

2. Describe relays

Select relays 3.

Install relays 4.

CONTENT

Manual

Temperature actuated

Pressure actuated

Liquid level actuated

Flow

Proximity/End

Operation

Ratings

Contacts

Normally open

Normally closed

120 volt coils

24 volt coils

Ratings

Wiring base connections

Symbols

Terminal identification on wiring

diagram

Enclosures

Achievement Criteria

Performance The learner will be able to install/wire a relay.

Conditions To be assessed during technical training.

The learner will be given:

Ladder diagram

Double pole, single throw relay

Power supply

Switch

Light bulbs

Transformer

The learner will be evaluated on: Criteria

Accuracy to the diagram

Wiring techniques

Neatness



Line (GAC): D PLAN GAS-FIRED APPLIANCE SYSTEM INSTALLATIONS

Competency: D12 Plan a project

Objectives

To be competent in this area, the individual must be able to:

• Plan a residential piping installation.

LEARNING TASKS

- 1. Determine load
- 2. Layout the system

3. Size the system

4. Determine material take-off

- Appliance rating plates
- Manufacturer's documentation
- Pressure
- System Regulators
- Regulator locations
- Hangers and supports
- Valve placement
- Drip legs
- Routing
- Piping material
- Pressure
 - o 7-14 in WC
 - o 2 psig
- Lengths
- Type of gas
- Pressure drop
- Fittings
- Valves
- Hangers and supports
- Regulators
- Pipe and tubing
- Consumables



Performance The learner will be able to:

- Plan a layout of a residential piping installation
- Sketch an isometric piping drawing
- Size the piping system
- Generate a tool and material list.

Conditions To be assessed during technical training.
The learner will be given:

- Residential floor plan with meter and appliance location
- Appliance documentation
- · Sketching equipment
- Delivery pressure.

Criteria The learner will be evaluated on:

- Material take-off
 - o Accuracy
- Isometric drawing
 - o Neatness
 - Accuracy
- Code compliance
 - o Sizing
 - Hanger spacing
 - o Valves
 - o Drip legs
 - o Swing joints
 - o Pipe identification.



Line (GAC): E INSTALL GAS-FIRED SYSTEMS

Competency: E1 Install piping and tubing systems

Objectives

To be competent in this area, the individual must be able to:

- Join pipe and tubing using threading and flaring.
- Perform tube bending.
- Size piping and tubing systems, low pressure and 2 psig (14 kPa).

LEARNING TASKS

- 1. Properties of piping materials
- 2. Calculate the linear thermal expansion and contraction of various materials
- 3. Describe hangers and supports

4. Join pipe and tubing

- 5. Perform tube bending
- 6. Install piping, tubing and hoses

- Tensile strength
- Malleability
- Elasticity
- Ferrous
- Non-ferrous
- Thermoplastic
- Types
- Construction
- Uses
- Expansion
- Seismic restraint
- Protective materials
 - o Electrolysis
- Spacing
- Inserts and fasteners
- Installation procedures
- Safety
- Methods
 - o Welding
 - o Threading
 - o Flaring
 - o Compression fittings
 - o Brazing
 - Fusion (PE)
- Procedure
- Hot taps
- Tools
- Fittings
- Tools
- Technique
- Types
- Methods



LEARNING TASKS

- Code requirements
- Identification
- Procedures
- Fittings
- Valves
- Prohibited practice
- Location limitations
- Structural penetrations
 - o Fire stopping
- Outlets
- Drip or dirt pockets
- Between buildings
- Concealment
 - o Protection plates
- In concrete
- Protective coatings
- Underground
- Support
- Tools
- Connectors



Line (GAC): E INSTALL GAS-FIRED SYSTEMS

Competency: E2 Install regulators, valves, and valve train components

Objectives

To be competent in this area, the individual must be able to:

- Describe manual shut-off valves installation.
- Describe gas pressure regulator installation.

LEARNING TASKS

- Describe the installation of manual shut-off valves
- 2. Describe the installation of gas pressure regulators

- Code requirements
- Manufacturer's specifications
- Procedures
 - o 2 piece ball valves
- Code requirements
- Manufacturer's specifications
- Procedures



Line (GAC): E INSTALL GAS-FIRED SYSTEMS

Competency: E5 Install air supply systems

Objectives

To be competent in this area, the individual must be able to:

• Describe installation of passive air supply systems.

LEARNING TASKS

1. Describe installation of passive air supply

- Code requirements
- Structural penetrations
- Sealing
- Sheet metal assembly
 - o Drive cleats
 - o Esses
 - o Tools
- Opening and ducts
 - o Terminations
- Traps
- Weather
- Equivalent length of air supply



Line (GAC): F COMMISSION GAS-FIRED APPLIANCES AND EQUIPMENT

Competency: F1 Commission fuel/air delivery systems

Objectives

To be competent in this area, the individual must be able to:

• Describe testing and purging procedures for pipe under 4 inch diameter.

LEARNING TASKS

CONTENT

- 1. Describe piping and tubing testing requirements
- B149.1
- Pressure
- Duration
- Equipment
- 2. Describe piping and tubing pressure testing procedures

Describe purging procedures for piping and

tubing under 4 inch diameter

- Air
- o Tools
- o Equipment
- o Spools
- o System isolation
 - Lockout
- Inert gases
 - o Tools
 - o Equipment
 - o Spools
 - o System isolation
 - Lockout
 - o Calculations
- Leak (integrity) testing
 - Soap test
 - o After appliance connection
- Valve tightness of closure testing
- Code requirements
 - o Locations
 - **Equipment**
 - o Duration

3.



Level 2 Gasfitter – Class B



Line (GAC): A USE COMMON OCCUPATIONAL SKILLS

Competency: A4 Use technical instruments and testers

Objectives

To be competent in this area, the individual must be able to:

- Use manometers and mechanical gauges and interpret pressure readings.
- Use electrical test meters and interpret readings.

LEARNING TASKS

- 1. Describe digital manometers and digital pressure gauges
- 2. Use digital manometers and digital pressure gauges
- 3. Use incline manometer
- 4. Describe flue gas analyzers

- Types
- Applications
- Storage
- Calibration
- Zero
- Connection
 - Positive pressure
 - Negative pressure
 - Pressure differential
- Scale/range
- Zero
- Connection
 - o Positive pressure
 - Negative pressure
 - o Pressure differential
- · Sg of measuring fluid
- Types
- Sampling location
- Combustion yield formula
- Composition percentages
 - \circ CO₂
 - \circ O_2
- CO ppm
- Combustion efficiencies
- Stack temperatures
- Appliance efficiencies
- Burner type
 - Mechanical
 - o Atmospheric
- Application
- Zeroing
- Parts
 - o Desicant
 - o Gas cells
 - Water traps
 - o Filters
 - o Pump
 - Probe



Line (GAC): A USE COMMON OCCUPATIONAL SKILLS

Competency: A5 Use codes, regulations, and standards

Objectives

To be competent in this area, the individual must be able to:

- Interpret code rules and regulations applicable to the Gasfitter B certification.
- Apply Section 7 of the B149.1 Gas Code.

LEARNING TASKS

1. Interpret Sections 4, 5, 6, 7, 8 and Annex C of the B149.1 Gas Code

2. Interpret the B149.2 Gas Code

3. Apply Section 7 of the B149.1 Gas Code to appliance installation and commissioning

- General
- Pressure Controls
- Piping and Tubing Systems, Hose, and Fittings
- Installation of Specific Types of Appliances
- Venting Systems and Air Supply for Appliances
- Vent Sizing Tables for Category 1 Appliances
- Layout
- Sections
- Contents
- Index
- Annexes
- Tables
- Definitions
- Scope
- Revisions
- Design
- Planning
- Installation
- Commissioning
- Maintenance
- Decommissioning



Line (GAC): A USE COMMON OCCUPATIONAL SKILLS

Competency: A6 Organize work and maintain records

Objectives

To be competent in this area, the individual must be able to:

Apply records management.

LEARNING TASKS

- 1. Describe commissioning documentation
- 2. Describe appliance handover
- 3. Apply records management

- Commissioning report
- Regulatory responsibilities
- As-built drawings and operator manuals
- Instructions to customer
- Paper based filing
- Electronic filing
- Service reports
- Invoices
- Time sheets
- Purchase orders
- Vehicle logs
- Maintenance logs
- Inventory
- Permits
- Statements of completion



Line (GAC): B APPLY FUNDAMENTALS OF GAS UTILIZATION

Competency: B4 Interpret heating, cooling and process systems

Objectives

2.

To be competent in this area, the individual must be able to:

Describe the operation of a propane refrigerator

- Describe low pressure steam systems.
- Describe the operation of a propane refrigerator.

LEARNING TASKS

CONTENT

1. Describe low pressure steam systems

- Boiler
- · Ancillary equipment
- Feed tank/pump
- Supply/steam header
- Condensate return
- Steam traps
- Low water cutoff
- Water treatment
- Codes
- Process Flow Diagrams (PFD)
- Refrigeration cycle
- Manufacturer's documentation
- Installation



Line (GAC): B APPLY FUNDAMENTALS OF GAS UTILIZATION

Competency: B5 Apply knowledge of mechanical safety devices

Objectives

To be competent in this area, the individual must be able to:

• Describe the applications and installation of mechanical safety devices.

LEARNING TASKS

1. Describe the applications of mechanical safety devices

2. Describe installation of mechanical safety devices

- Codes and regulations
- ASME standards
- Ratings
- Hot Water Boiler
- Steam Boiler
- Hot Water Tank
- Pressure vessels
 - Propane tanks (LPG)
 - Propane cylinders
- Compressed Natural Gas (CNG)
- Discharge piping
 - Termination
 - o Size
- Location



Line (GAC): B APPLY FUNDAMENTALS OF GAS UTILIZATION

Competency: B6 Apply alternate-fuel theory

Objectives

To be competent in this area, the individual must be able to:

- Describe types of alternate fuels for appliances under 400MBH (120kW).
- Describe the applications of alternate fuel appliances under 400MBH (120kW).
- Describe the installation of duel-fuel appliances under 400MBH (120kW).

LEARNING TASKS

CONTENT

1. Describe types of alternate fuels

- Oil
- Bio gas
- Propane-air mixes
- Methane (digester gas)
- Manufactured gas
- 2. Describe the applications of alternate fuel appliances
- Appliances
 - o Boilers
 - > Furnaces
 - Burners
- Facilities/applications
- Filters
- Fuel conditioning
- Pumps
- Blowers
- 3. Describe the installation of duel-fuel appliances
- Code requirements
- Manufacturer's specifications
- Job specifications
 - Piping materials
 - o Valves
 - Controls



Line (GAC): C APPLY ELECTRICAL CONCEPTS

Competency: C1 Use the principles of electricity and electronics

Objectives

To be competent in this area, the individual must be able to:

- Describe and select single-phase transformers.
- Describe millivolt circuits.
- Identify resistors.
- Describe proportional control operation.
- Describe variable resistors.

LEARNING TASKS

- Determine electrical loads
- 2. Select single-phase transformers
- 3. Describe the installation of single-phase transformers
- 4. Describe millivolt circuits

- 5. Identify resistors
- 6. Describe proportional control operation
- 7. Describe variable resistors

- Transformer secondary
- Ratings
 - o Amps
- Sizing
- Ratings
 - o Watts
 - o VA
- Phasing
 - Grounding
- Power generation
 - o Thermocouple
 - o Thermopiles
- Switches
- Loads
- Application
- Installation
- Types
- Colour coding
- Types used by series
- Method of control
 - Electric
 - Electronic
- Thermistors
 - Effects of heat and resistance
- Anticipators
- Potentiometers



Line (GAC): C APPLY ELECTRICAL CONCEPTS

Competency: C2 Use electrical wiring diagrams and schematics

Objectives

To be competent in this area, the individual must be able to:

• Design a wire diagram for a hydronic heating system.

- Describe the sequence of operation for a furnace and hydronic heating system.
- Create a control narrative from a wiring diagram for a hydronic system.

LEARNING TASKS

CONTENT

Describe circuit components

Design wire diagram

- Transformer
- Limits
- · Safety devices
- Controls
- Permissives
- Interlocks
- 2. Describe sequence of appliance operation
- Control narratives
- Components
- Appliances
- · Wiring diagrams
- Control narrative
- Diagram types
 - Schematic
 - Ladder
 - o Process flow diagram

Achievement Criteria 1

3.

4.

Performance The learner will be able to design a wire diagram for a high-temp 4 zone hydronic heating

system.

for a hydronic heating system

Conditions To be assessed during technical training.

Create a control narrative from a wiring diagram

The learner will be given:

- Electrical data
- Sketching materials
- System component requirements

Criteria The learner will be evaluated on:

- Accuracy
- Completeness
- Use of symbols
- Sequence of operation



Achievement Criteria 2

Performance The learner will be able to create a control narrative from wiring diagrams.

Conditions To be assessed during technical training.

The learner will be given:

Ladder diagram

• Schematic diagram

Criteria The learner will be evaluated on:

Accuracy

Completeness

Sequence of operation



Line (GAC): C APPLY ELECTRICAL CONCEPTS

Competency: C3 Use the Canadian Electrical Code (CEC)

Objectives

To be competent in this area, the individual must be able to:

• Interpret the Canadian Electrical Code Part 1, sections 14, 16, 26 and 28.

LEP	ARNING TASKS	CONTENT
1.	Describe CEC code requirements that apply to	• Sec

- Describe CEC code requirements that apply to protection and control
- 2. Describe CEC code requirements that apply to class 1 and 2 circuits
- 3. Describe CEC code requirements for the installation of electrical equipment
- 4. Describe CEC code requirements that apply to motors and generators
- Section 14
- Section 16
- Section 26
- Section 28



Line (GAC): C APPLY ELECTRICAL CONCEPTS

Competency: C4 Apply single phase motor theory

Objectives

To be competent in this area, the individual must be able to:

- Describe characteristics and operation of single phase motors.
- Describe motor protection.

LEARNING TASKS

1. Describe characteristics and operation of single phase motors

2. Describe motor protection

- Split phase motors
- Capacitor start motors
- Capacitor run motors
- Shaded pole motors
- Dual voltage motors
- Motor starting relays
 - Current
 - o Potent
- Motor protection
 - Inherent protectors
 - Line overloads
 - o Heaters
 - o Circuit breakers
 - o Effects of ambient temperature
- Magnetic contactors
 - o Types
 - o Operation
 - o Application and ratings
 - Starters
 - Line voltage control
 - Start-stop control
 - Hand-off-auto control
- Line voltage control
 - o 115 volt



Line (GAC): C APPLY ELECTRICAL CONCEPTS

Competency: C6 Apply Variable Frequency (VFD) and Electronically Commutated Motors

(ECM) technology

Objectives

To be competent in this area, the individual must be able to:

• Describe variable frequency drives (VFD).

• Describe electronically commutated motors (ECM).

LEARNING TASKS

1. Describe variable frequency drives (VFD)

2. Describe electronically commutated motors (ECM)

- Application
- Operation
- Protection
- Limitations
- Application
- Operation
 - DIP switch setting
 - External static pressure
- Troubleshooting



Line (GAC): C APPLY ELECTRICAL CONCEPTS

Competency: C7 Apply wiring practices

Objectives

To be competent in this area, the individual must be able to:

Install electrical components.

T T A	RNING	TO A OTZO

1. Install cables and conductors

2. Install junction and switch boxes

- 3. Install shielded cable
- 4. Describe isolation switch installations

- CEC
- Supports
- Colour coding
- Class 2 circuits
- Conduit
- Wire labelling
- Tools
- CEC
 - Sizing
- Conductor connections and terminations
- Grounding/bonding
- Tools
- Termination
- Grounding
- CEC
 - o Location
 - o Type
 - o Ratings



Line (GAC): C APPLY ELECTRICAL CONCEPTS

Competency: C8 Troubleshoot electrical circuits

Objectives

To be competent in this area, the individual must be able to:

· Interpret electrical readings.

LEARNING TASKS

1. Describe common electrical faults

2. Interpret electrical readings

- Power surge
- Insufficient voltage
- Short circuits
- Blown fuses
- Damaged conductors
- Corrosion
- Dirty contacts
- Loose termination
- Incorrect wiring
- · Open switches
- Closed switches
- Manufacturer's documentation
- Ohm's law
- Predicted readings
 - Voltage
 - Current
 - o Resistance
 - Continuity
- Sequence of operation



Line (GAC): C APPLY ELECTRICAL CONCEPTS

Competency: C9 Apply communication and networking technology

Objectives

To be competent in this area, the individual must be able to:

• Identify network protocols and cable connectors.

LEA	RN	IIN	G	TA	SKS

- 1. Identify network protocols
- 2. Identify network cable connectors
- 3. Describe wireless communication devices

- Modbus
- BACnet
- Local Operation Network (LON)
- Types of connectors
 - o USB
 - o 9 pin, 25 pin serial port
 - o RJ45
 - o RJ11
- WiFi
- Bluetooth
- Satellite
- Cellular



Line (GAC): D PLAN GAS-FIRED APPLIANCE SYSTEM INSTALLATIONS

Competency: D2 Select regulators, valves, and valve train components

Objectives

To be competent in this area, the individual must be able to:

• Size regulators.

LEARNING TASKS

1. Describe pressure regulators

CONTENT

- Types
 - Direct operated
 - Lever operated
 - o Zero governors
 - Propane
 - First stage
 - Second stage
- Operating elements
 - Loading
 - o Measuring
 - o Restricting
- Parts
 - o Internal pressure relief
- Operating principles
 - Droop/offset
 - o Lock-up
 - o Set point
 - o Critical flow
- Applications
- Types
 - o Level operated
 - Direct operated
 - o Integrated/combination
 - o Zero governors
- Application
- Manufacturer's documentation
- Sizing tables
 - o Flow rate
 - o Pressure drop
 - Orifice selection
 - o Spring selection
- Pipe size
- Types of fuel
- Code
- Over pressure protection (OPP)

2. Size regulators



Line (GAC): D PLAN GAS-FIRED APPLIANCE SYSTEM INSTALLATIONS

Competency: D3 Plan propane system installations

Objectives

To be competent in this area, the individual must be able to:

- Describe propane storage systems.
- Describe the requirements for the installation of propane cylinder/tank storage systems.
- Describe the inspection of propane cylinder/tanks.

LEARNING TASKS

1. Describe propane storage systems

2. Describe propane cylinder/tank installation requirements

- Cylinders
- Tanks
- Liquid services
- Gaseous services
- Piping components
- Rating plates
- Transportation
- Code requirements
- Sizing
 - Load factors
 - o Fill level
 - Fill density
- Temperature effects on pressure
- Temperature effects on vapourization rate
- Filled capacity effect on vapourizaton rate
- Describe cylinder/tank clearances from building
 - Openings
 - Air intakes
 - o Doors
 - o Windows
 - Flue termination
 - o Dryer vents
- Location
- Placement
- Support
- Protection
- Access
 - o Filling
 - Safety
 - Emergency procedures
 - Liquid handling



LEARNING TASKS

Describe the inspection of propane cylinders

- o Maintenance
- o Vehicle
- Security/fencing
- Containment
- Visual inspection
 - o Damage
 - o Corrosion
- Components
 - o Valves
 - o Reliefs
- Rating plates
 - o Expiry/service dates
- Organize requalification



Line (GAC): D PLAN GAS-FIRED APPLIANCE SYSTEM INSTALLATIONS

Competency: D4 Size venting systems

Objectives

To be competent in this area, the individual must be able to:

• Size venting.

LEARNING TASKS

- 1. Describe appliance categories
- 2. Describe venting materials

- 3. Describe types of venting systems
- 4. Size Category 1 venting

5. Size special venting

- Category 1, 2, 3 and 4
 - o Vent pressure
 - Appliance efficiencies
- Types
 - o Single wall venting (C vent)
 - o A vent
 - B vent
 - o L vent
 - BH vent
 - Class 1, 2, 3 and 4
 - o BW vent
- Mechanical
 - o Forced
 - Induced
- Passive
- Vent pressures
- Codes
 - o B149.1
 - o National Building Code
- Appliance type
- Building type
- Vent connector
- Common vents
- Engineering
- Category
- Codes
 - o B149.1
 - o National Building Code
- Design registry
- Manufacturer's documentation
- Types
 - o Classifications
 - o Materials
 - o Mechanical
 - o Passive



Line (GAC): D PLAN GAS-FIRED APPLIANCE SYSTEM INSTALLATIONS

Competency: D5 Size air supply systems

Objectives

To be competent in this area, the individual must be able to:

• Size passive air supply systems.

LEARNING TASKS

- 1. Describe methods of combustion air supply
- 2. Describe gas appliance air supply requirements

3. Determine combustion air requirements for gas appliances installations

- Passive air supply
- Mechanical air supply
 - Code requirements
 - Interlocks
- Purpose
 - Combustion air
 - Primary air
 - Secondary air
 - Excess air
 - o Dilution air
 - Ventilation air
 - Openings and ducts
 - Terminations
- Code requirements
- Sizing procedures for combined input of up to and including 400 MBH and exceeding 400 MBH
 - Code requirements
 - Building envelope and construction
 - Category of the appliance
 - Draft control
 - Dilution air requirements
 - o Air requirement calculations
 - Combustion
 - Ventilation
 - Flue gas dilution
 - o Table selection
 - Grills and louvers
 - Types
 - Sizing
 - Free area calculations
 - Air ducts
 - Length
 - Size



Line (GAC): D PLAN GAS-FIRED APPLIANCE SYSTEM INSTALLATIONS

Competency: D6 Select gas-fired appliances

Objectives

To be competent in this area, the individual must be able to:

• Select gas fired appliances rated at 400 MBH or less.

LEARNING TASKS

1. Selection criteria for gas-fired appliances

- Impact of type of building construction on installation requirements
- Altitude rating requirement
- Code and Regulation requirements
- Manufacturer's' requirements
 - Rating plate requirements
- Appliance sizing
 - o Appliance input
 - Appliance output
 - o Appliance efficiencies
 - Thermal efficiencies
- Site preparation
- Clearances
- Installer's responsibilities



Line (GAC): D PLAN GAS-FIRED APPLIANCE SYSTEM INSTALLATIONS

Competency: D7 Select burners

Objectives

To be competent in this area, the individual must be able to:

• Describe the installation of mechanical burners.

LEARNING TASKS

1. Describe mechanical burners

Describe proportional mixers

Describe the installation of mechanical burners

CONTENT

- Terminology
 - Turndown
 - High fire
 - o Low fire
 - Modulation
- Characteristics
 - o Flame retention
 - o Fuel-air ratio
 - o Impingement
- Types
 - o Pre-mix
 - o Nozzle mix
 - o Chamber mix
 - o Forced draft
 - o Fan assisted
- Parts
- Fuel/air adjustments
- Operation
- Applications
- Gas pressures
- High altitude installations
- Fuel-air ratios
- Adjustments
- Zero governors
- Sealing
 - Support
 - Manufacturer's documentation
 - Refractory
 - Wiring
 - Mounting

2.

3.



Line (GAC): D PLAN GAS-FIRED APPLIANCE SYSTEM INSTALLATIONS

Competency: D8 Select flame safeguards

Objectives

To be competent in this area, the individual must be able to:

• Select flame safe guards.

LEARNING TASKS

Describe flame detectors

- 2. Describe ignition systems
- 3. Describe flame safe guards

- Thermocouple
- Thermopile
- Flame rectification (flame rod)
- UV/IR
- Pilot types
 - Continuous
 - Intermittent
 - o Interrupted
- Pilot
- Direct spark ignition (DSI)
- Hot surface ignition (HSI)
- Common manufacturers
 - o Honeywell
 - o Fenwall
 - Siemens
 - Johnson Controls
- Wiring diagrams
- Sequence of operation
- Applications
- Component compatibility
- System compatibility
- Conversions



Line (GAC): D PLAN GAS-FIRED APPLIANCE SYSTEM INSTALLATIONS

Competency: D9 Select combustion, safety and operating controls

Objectives

To be competent in this area, the individual must be able to:

- Describe limits, interlocks and operating controls.
- Describe the installation of programmable thermostats.

LEARNING TASKS

Describe limits and interlocks

- 2. Describe permissives
- 3. Describe the installation of programmable thermostats

- Pressure switches
- Flow switches
- Temperature switches
 - Mechanical high limit
 - Aquastat
 - o Electronic
 - o Flame rollout switch
 - Spill switch
- Interlocks
 - End switches
 - o Air proving switches
 - o Gas pressure switches
- Thermostat
- Aquastat
- DDC contacts
- Timer
- Types
 - o Heating
 - Cooling
 - o Heat pump
- Overrides
- Programming
 - O Vacation mode
 - Freeze protection
 - Night set back
 - Heat anticipation
- Application
 - Single stage
 - o 2 stage
- Wiring
- Manufacturer's documentation
- Location



Line (GAC): D PLAN GAS-FIRED APPLIANCE SYSTEM INSTALLATIONS

Competency: D11 Select automation and instrumentation control systems

Objectives

2.

To be competent in this area, the individual must be able to:

Describe multi-boiler hydronic heating system

- Describe outdoor reset controls.
- Describe multi-boiler hydronic heating system components.

TEA	RNIN	G TASKS	

components

CONTENT

1. Describe outdoor reset controls

- Sensors
 - o Types
- Thermistors
- Applications
- Cable types
- Inputs
- Outputs
 - o 0-10 VDC
 - o 4-20 mA
- Heating curves
 - o System efficiencies
- Sequencing control
- Wiring techniques



Line (GAC): D PLAN GAS-FIRED APPLIANCE SYSTEM INSTALLATIONS

Competency: D12 Plan a project

Objectives

To be competent in this area, the individual must be able to:

Create commissioning documentation for a high efficiency furnace and a condensing boiler.

LEARNING TASKS

CONTENT

1. Complete commissioning documentation for a high efficiency furnace and a condensing boiler

- Commissioning report
- Statement of completion
- Regulatory responsibilities
- As-built drawings and operator manuals
- Instructions to customer

Achievement Criteria

Performance The learner will be able to create post-commissioning paperwork for a high efficiency furnace

and a condensing boiler.

Conditions To be assessed during technical training.

The learner will be given conditions as noted from:

• F5 - Commission boilers and ancillary equipment

• F7 - Commission furnaces and ovens

Criteria The learner will be evaluated on:

- Commissioning report
 - o Report accuracy
 - o Report Completeness
 - o Operating according to manufacturer's specifications



Line (GAC): E INSTALL GAS-FIRED SYSTEMS

Competency: E2 Install regulators, valves, and valve trains

Objectives

To be competent in this area, the individual must be able to:

• Describe the installation of regulator venting.

LEARNING TASKS

- 1. Describe the installation of regulator venting
- Vent attachments
 - o Lines
 - Limiting orifices
 - Surge arrestors
- Sizing
- Orientation
- Termination
- Code requirements



Line (GAC): E INSTALL GAS-FIRED SYSTEMS

Competency: E3 Install LPG, LNG, CNG, vaporizing and mixing systems

Objectives

To be competent in this area, the individual must be able to:

• Describe propane cylinder/tank installation.

LEARNING TASKS

Describe propane cylinder/tank installation requirements

2. Describe the installation of propane cylinder/tank components

- Code requirements
- Describe cylinder/tank clearances from building
 - o Openings
 - Air intakes
 - o Doors
 - o Windows
 - Flue termination
 - Dryer vents
- Location
- Placement
- Support
- Protection
- Access
 - o Filling
 - Safety
 - Emergency procedures
 - Liquid handling
 - Maintenance
 - o Vehicle
- Security/fencing
- Containment
- Procedures
- Regulator placements
- Safety shut-off valves
 - Excess flow valves
 - o Pneumatic actuator
- Safety relief valves
 - o Pressures
 - Location of discharge outlets
 - Calculations of rate of discharge
- Maintenance
 - Code B149.2
- Valves and accessories for vapour withdrawl applications
 - o Description



LEARNING TASKS

- o Operation
- o Maintenance
- Valves and accessories for liquid withdrawal applications
 - o Description
 - \circ Operation
 - o Maintenance
- Valves and accessories for filling applications
 - $\circ \quad Description \\$
 - Operation
 - Maintenance



Line (GAC): E INSTALL GAS-FIRED SYSTEMS

Competency: E4 Install venting systems

Objectives

To be competent in this area, the individual must be able to:

- Describe installation of venting materials.
- Describe the installation of mechanical venting systems.

Describe the installation of mechanical venting

LEARNING TASKS

systems

1. Describe installation of venting materials

- Components
 - o Fittings
 - o Terminations
 - Condensate collection
 - o Fire stopping
 - o Supports
 - o Wall and ceiling penetrations
- Assembly
 - Gaskets
 - Mechanical fasteners and clamps
 - Sealants and lubricants
 - Glues and primers
- Code requirements
 - o Directives
- Grade/Slope
- Forced
- Induced
- Components
 - Fittings
 - o Terminations
 - o Condensate collection
 - o Fire stopping
 - o Supports
 - Wall and ceiling penatrations
- Assembly
 - Gaskets
 - Mechanical fasteners and clamps
 - Sealants and lubricants
 - Glues and primers
- Code requirements
- Grade/Slope



Line (GAC): E INSTALL GAS-FIRED SYSTEMS

Competency: E5 Install air supply systems

Objectives

2.

systems

To be competent in this area, the individual must be able to:

• Describe the installation of mechanical air supply systems.

Describe the installation of mechanical air supply

LEARNING TASKS

- 1. Describe mechanical air supply systems
- Ducts

 o Sizes
 - o Location
 - o Lengths
 - Fittings
- Fans
 - o Types
 - Location
- Engineered systems
- Manufacturer's documentation
- Code requirements
- Code requirements
- Structural penetrations
- Sealing
- Opening and ducts
 - o Terminations
- Weather
- Interlocks



Line (GAC): E INSTALL GAS-FIRED SYSTEMS

Competency: E6 Install draft control systems

Objectives

To be competent in this area, the individual must be able to:

• Describe the installation of draft control systems.

LEARNING TASKS

CONTENT

1. Describe draft control systems

- Types
 - o Dampers
 - Mechanical
 - Thermal
 - Hoods
 - Diverters
 - o Fans
 - Accessories
 - Applications
 - Vent height
- 2. Describe the installation of draft control systems
- Location/building type
- Manufacturer's documentation
- Codes
- Supports
- Wiring
- Terminations
- 3. Describe commissioning of a barometric damper
- Types
 - Single acting
 - o Double acting
- Code requirements
- Adjustments
- Tools and testing equipment
- Pressures
 - Effects on combustion chamber
 - Effects on vent



Line (GAC): E INSTALL GAS-FIRED SYSTEMS

Competency: E10 Install automation and instrumentation control systems

Objectives

To be competent in this area, the individual must be able to:

• Describe the installation of outdoor reset controls.

LEARNING TASKS

CONTENT

1. Describe the installation of outdoor reset controls

- Sensors
 - o Location
- Cabling termination and bonding
- Wiring connections
- Manufacturer's documentation



Line (GAC): E INSTALL GAS-FIRED SYSTEMS

Competency: E11 Install boilers and ancillary equipment

Objectives

To be competent in this area, the individual must be able to:

Install boilers.

LEARNING TASKS

Install boilers

- Seizmic restraint
- Placement considerations
 - o Venting
 - o Air supply
 - Access
 - o Electrical
 - Clearance
 - Isolation switches
 - o Clearance
 - o Manufacturer's documentation
 - o Codes
 - o Drainage
 - Water supply
- Materials
- Ancillary equipment
 - o Valves
 - Zone
 - Mixing
 - Diverting
 - Isolation
 - Dead boiler drain
 - Blow down
 - Flow control/balancing
 - Vacuum reliefs
 - Circulators
 - o Expansion tanks
 - o Feed water
 - Water treatment



Line (GAC): E INSTALL GAS-FIRED SYSTEMS

Competency: E12 Install air heating appliances and equipment

Objectives

To be competent in this area, the individual must be able to:

Install air heating appliances.

LEARNING TASKS

1. Install air heating appliances

- Mounting
- Seizmic restraint
- Placement considerations
 - o Venting
 - Ducting
 - Assembly
 - Installation
 - Vibration isolation
 - Zoning
 - External static pressures
 - o Air supply
 - o Access
 - Electrical
 - Clearance
 - Isolation switches
 - Clearance
 - o Manufacturer's documentation
 - $\circ \quad Drainage \\$
- Materials
- Ancillary equipment
 - Electronic air cleaners
 - o Pumps
 - o Humidifiers
 - Water treatment
 - Neutralizing tanks



Line (GAC): F COMMISSION GAS-FIRED APPLIANCES AND EQUIPMENT

Competency: F1 Commission fuel/air delivery systems

Objectives

To be competent in this area, the individual must be able to:

- Commission regulators.
- Describe purging procedures for pipe 4 inch diameter and larger.
- Use gas metering devices.

LEARNING TASKS

1. Describe purging procedures for pipe 4 inch diameter and larger

2. Commission regulators

3. Size burner orifices

4. Use gas metering devices

- Code requirements
- Inert gases
- Applications
- Purpose
- Equipment
 - Approved burners
 - o Gauges
 - Regulators
- Pressures
- Velocity
- Droop
- · Lock up pressure
- Inlet pressure
- Downstream set point pressure
- Location of test gauges
- Codes
- Types of fuel gases
- Tables
- Calculations
 - o Orifice flow formula
 - Fuel gas conversions
- Drilling
- Drill index
- Low pressure clocking
- High pressure clocking
- High altitude appliance derating



Line (GAC): F COMMISSION GAS-FIRED APPLIANCES AND EQUIPMENT

Competency: F2 Perform appliance start-up procedures

Objectives

To be competent in this area, the individual must be able to:

• Describe factors to consider when starting up a system.

LEARNING TASKS

1. Describe start-up checklists

2. Describe factors to consider when starting up a system

- Appliance types
 - o Boilers
 - o Furnaces
 - Storage type water heaters
 - o Tank less water heaters
 - Gas range
 - o Gas dryer
 - o Unit heater
 - Direct vent fire place
 - Permits
- Electrical supply
- Water supply
- Load
- Gas supply
- Combustion air/venting
- Codes compliance
- Appliance approval
- Manufacturer's documentation
- Appliance type
- Electrical supply
- Water supply
- Load
- Gas supply
- Combustion air/venting
- Codes compliance
 - o B149.1
 - o C22.1
- Manufacturer's documentation
- Remove shipping materials
- Belt/pulley alignment
- Tightness of electrical connections
- Valve tightness test
- Leak test
- Hydrostatic test



Line (GAC): F COMMISSION GAS-FIRED APPLIANCES AND EQUIPMENT

Competency: F3 Interpret gas metering devices

Objectives

To be competent in this area, the individual must be able to:

Describe the process used to determine the firing

input of an appliance

- Describe the operation of gas meters.
- Interpret gas meters.
- Identify types of gas meters.

LEARNING TASKS

1. Describe gas meters

- Types
 - o Positive displacement
 - Bellows
 - Rotary
 - Inferential meter
 - Ultrasonic
 - Turbine
- Protection
 - o Mechanical damage (bollards)
 - o Snow/ice accumulation
- Principles of operation
 - o Positive displacement
- Capacity
- Pressure compensation
- Reading
 - o Test dials
 - Imperial
 - o Metric
- Clocking
- Calorific values
- Clocked flow rates
- Calculated inputs
- Pressure correction factor
- Temperature correction factor



Line (GAC): F COMMISSION GAS-FIRED APPLIANCES AND EQUIPMENT

Competency: F4 Perform combustion analysis

Objectives

To be competent in this area, the individual must be able to:

- Perform flue gas analysis.
- Describe NOx.

LEARNING TASKS

1. Perform flue gas analysis

- 2. Describe NOx
- 3. Maintain combustion analyzer

- Analyzer calibration
- Fuel selection
- Sampling locations
- Manufacturer's documentation
- Interpret readings
 - o Acceptable range
 - CO₂
 - O₂
 - CO
 - Temperature
 - Stack draft
- Required adjustments
- Data storage
 - o Printed results
 - o Electronic spreadsheet
- Characteristics
- Annual calibration and re-certification
- Storage and handling
 - O Water trap maintenance
 - o Manufacturer's documentation
- Cell replacement



Line (GAC): F COMMISSION GAS-FIRED APPLIANCES AND EQUIPMENT

Competency: F5 Commission boilers and ancillary equipment

Objectives

To be competent in this area, the individual must be able to:

• Commission a storage type water heater with a standing pilot and atmospheric burner.

LEARNING TASKS

- 1. Verify electrical operating parameters
- 2. Adjust burners

3. Commission boilers and water heaters

- Tightness of electrical connections
 - Verify voltage
- Code compliance
- Verify electrical wiring diagram
- Types of burners
 - Atmospheric
 - Fan assisted
 - Forced draft
- Start up procedure
- Manifold pressure
 - Measurement
 - o Adjustment
- Burner input calculations
 - Clocking
- Altitude compensation
 - High altitude de-rating
- Flame characteristics
- Air adjustments
 - Air shutter
 - o Air damper
 - o Fan speeds
- Pilot test
 - o Turn-down
 - o Drop-out
 - Flame failure response time
- Code requirements
- Verify component specifications
 - Appliance rating
 - Relief valves
 - o Safety and limits
 - o Vacuum relief valve
 - Expansion device
 - o Flame safeguard
- Water temperature
 - Operating set point
 - o Return water temperature



LEARNING TASKS

CONTENT

- o Feed water temperature
- Pressure set point
- Purging and flushing
- Water treatment
- Relief piping
- Draft
- Spillage
- Air inlet openings
- Water flow rates
 - Circulator speed
 - Balancing valves
- Condensate neutralization and disposal
- Combustion analysis

Achievement Criteria

Performance The learner will be able to:

Commission a condensing boiler

Conditions To be assessed during technical training.

The learner will be given:

- Condensing boiler
- Manufacturer's documentation
- Tools and testing equipment
- Applicable equipment

Criteria The learner will be evaluated on:

- Appliance meeting manufacturer's specifications
- Appliance operating safety and efficiency
- Code compliance



Line (GAC): F COMMISSION GAS-FIRED APPLIANCES AND EQUIPMENT

Competency: F7 Commission furnaces and ovens

Objectives

To be competent in this area, the individual must be able to:

Commission a high efficiency furnace.

LEARNING TASKS

- 1. Verify electrical operating parameters
- 2. Adjust burners

3. Verify safety devices, limits, and operating controls

4. Commission a high efficiency furnace

- Tightness of electrical connections
- Verify voltage
- Code compliance
- Verify electrical wiring diagram
- Types of burners
 - Atmospheric
 - Fan assisted
 - o Forced draft
- Start up procedure
- Manifold pressure
 - o Measurement
 - o Adjustment
- Burner input calculations
 - Clocking
- Altitude compensation
 - High altitude de-rating
- Flame characteristics
- Air adjustments
 - Air shutter
 - o Air damper
 - o Fan speeds
- Pilot test
 - o Turn-down
 - o Drop-out
- Flame failure response time
- Interlocks
- High limit
- Operating controls
- Thermostat
- Flame roll out switch
- Pressure switch
 - o Air
- End switch
- Spill switch (vent safety)
- Heat exchanger temperature rise



LEARNING TASKS

CONTENT

- External static pressure (ESP)
- Condensate trap
- Condensate pump
- Condensate neutralizing tank
- Air cleaners
- Temperature set points
- Flame safeguard
 - Sequence timing
 - Hot surface igniter (HSI amp draw)
 - o Flame rod current
 - o Flame failure response
- · Blower speed and operation
- Check condition of heat exchanger
- Combustion analysis

Achievement Criteria

Performance The learner will be able to:

• Commission a high efficiency furnace

Conditions To be assessed during technical training.

The learner will be given:

- High efficiency furnace
- Manufacturer's documentation
- Tools and testing equipment
- Applicable equipment

Criteria The learner will be evaluated on:

- Appliance meeting manufacturer's specifications
- Appliance operating safety and efficiency
- Code compliance



Line (GAC): F COMMISSION GAS-FIRED APPLIANCES AND EQUIPMENT

Competency: F8 Program temperature, pressure and operating controls

Objectives

To be competent in this area, the individual must be able to:

• Program a programmable thermostat.

TEA	DAIL	$\mathbf{N} \mathbf{T} \mathbf{C} \mathbf{T} \mathbf{T}$	CASKS	
I.C.A	RIVII	VIT	A.3 N.3	

- 1. Describe programmable thermostats
- 2. Describe multi-purpose controls
- 3. Program a programmable thermostat

- Types
- Functions
- Applications
- Types
 - o Burner modulating
 - o Lead-lag
- Tekmar
- Honeywell
- Manufacturer's documentation
- Set point adjustment
- Night set back settings
- Home/away settings



Line (GAC): F COMMISSION GAS-FIRED APPLIANCES AND EQUIPMENT

Competency: F11 Commission draft control systems

Objectives

To be competent in this area, the individual must be able to:

• Adjust a barometric draft regulator.

LEARNING TASKS

- 1. Describe barometric draft regulator
- 2. Adjust barometric draft regulator

- Purpose
- Principles of operation
- Burner's draft requirements
- Draft measurment
- Dilution air adjustment



Line (GAC): F COMMISSION GAS-FIRED APPLIANCES AND EQUIPMENT

Competency: F12 Training and handover of gas-fired equipment

Objectives

To be competent in this area, the individual must be able to:

• Transfer appliance operation to end user.

LEARNING TASKS

- 1. Transfer documentation
- 2. Describe appliance end user training

- Regulatory responsibilities
- Operator manuals
- Instructions to customer
- Light up instructions
- Systems maintenance instructions



Line (GAC): G MAINTAIN AND SERVICE GAS-FIRED APPLIANCES AND EQUIPMENT

Competency: G1 Service gas distribution systems

Objectives

To be competent in this area, the individual must be able to:

• Describe the service procedures for distribution piping.

LEARNING TASKS

- 1. Describe the inspection of a gas distribution system
- 2. Describe the repair procedures for a gas distribution system

- Leak detection
- Pressure testing
- Cathodic protection
- Identify damage or defect
- Isolate system
 - o Lockout procedures
- Inform customer
- Plan repair
- Purge piping
- Remove/replace components
- Pressure testing
- Purging and gasifying



Line (GAC): G MAINTAIN AND SERVICE GAS-FIRED APPLIANCES AND EQUIPMENT

Competency: G2 Service gas burners and ancillary equipment

Objectives

To be competent in this area, the individual must be able to:

• Describe the procedures for servicing gas burners.

LEARNING TASKS

 Describe the procedures for servicing gas burners.

- Service schedule
- Inspection
 - o Appearance
 - Performance
 - Signs of flame impingement
 - Sooting
- Cleaning
- Reassembly
- Recommission
 - Firing
 - Clocking
 - Combustion analysis
- 2. Describe the inspection of ancillary equipment
- HSI
 - o Amperage check
 - o Resistance check
 - Placement
- Ignition electrode
 - o Inspection of ceramic
 - Gap to ground
 - Surface contaminants
 - o Placement
- Flame rod
 - Inspection of ceramic
 - Placement
 - Surface contaminants
 - Short to ground check
 - Flame signal reading

- 3. Describe replacement procedures for ancillary equipment
- Identify faulty component
- Source correct replacement component
- Replace component
- Confirm component operation



Line (GAC): G MAINTAIN AND SERVICE GAS-FIRED APPLIANCES AND EQUIPMENT

Competency: G3 Maintain boilers and ancillary equipment

Objectives

To be competent in this area, the individual must be able to:

• Describe boiler maintenance procedures.

LEARNING TASKS

1. Describe the inspection of boilers

2. Describe the inspection of ancillary equipment

3. Describe ancillary equipment repair/replacement

- Pressure vessel integrity
- Heat exchanger condition
 - Water side
 - Fire side
- Venting system condition
- Burner condition
- Refractory condition
- Types
 - o Pumps
 - o Zone valve
 - Mixing valve
 - Expansion tank
 - Feed water supply systems
 - Fans
 - Auxiliary fans
 - Exhaust fans
 - Steam control valves
 - Steam traps
 - Pressure reducing valves
 - o Flue gas exhaust systems
- Visual inspection
- Verify electrical parameters
- Water temperatures
- Pressures
- Flow
- Combustion air
- Manufacturer's documentation
- Client requirements
- Pumps
- Zone valve
- Mixing valve
- Expansion tank
- Feed water supply systems
- Water treatment systems



LEARNING TASKS

- Fans
 - Auxiliary fans
 - Exhaust fans
- Steam control valves
- Steam traps
- Pressure reducing valves
- Flue gas exhaust systems
- 4. Service condensing boilers and tank-less heaters
- Inspect
 - o Condensate trap
 - Condensate pump
 - o Neutralize tank
 - o Heat exchanger
 - Water flow rates
 - Flow balancing
 - Pumps
 - Primary
 - Secondary
- Verify
 - o Water treatment
 - o Temperature set points
 - Supply and return water temperatures
 - Make-up water
 - o Expansion tank pressure



Line (GAC): G MAINTAIN AND SERVICE GAS-FIRED APPLIANCES AND EQUIPMENT

Competency: G4 Maintain gas-fired appliances

Objectives

To be competent in this area, the individual must be able to:

• Describe service requirements of gas-fired air heating appliances.

LEARNING TASKS

- 1. Verify electrical operating parameters
- 2. Check safety devices, limits, and operating controls

3. Service burners

4. Verify flame safe guard system operation

- Tightness of electrical connections
- Verify voltage
- Code compliance
- Verify electrical wiring diagram
- Interlocks
- High limit
- Operating controls
 - o Thermostat
- Flow switch
- Flame roll out switch
- Pressure switch
 - o Air
 - o Gas
- End switch
- Vent safety switch
- Spill switch
- Manufacturer's documentation
- Client requirements
- Pilot verification
- Pre-ignition check
- Main burner light off
- Combustion verification
 - o Flue gas analysis
- Verify gas pressures
 - Manifold
 - o Supply
- Clocking
- Clean components
 - o Burner ports
 - Air intakes
 - Ignition systems
- Primary control
- Flame detector
- Flame signal/rectification
- Flame failure response time (FFRT)
- Trial for ignition (PTFI/MTFI)



LEARNING TASKS

5. Describe servicing requirements for gas-fired appliances

6. Service high efficiency furnaces

7. Service tank-less heaters

- Pilot turn down test
- Pilot drop out test
- Types
 - Direct vent appliances
 - Decorative appliances
 - Fireplace
 - Fire pit
 - Furnaces
 - Radiant heaters
 - Low intensity
 - High intensity
 - Ranges and/or Commercial cooking equipment
 - o Rooftop units
 - Unit heaters
- Manufacturer's documentation
- Technical Safety BC (formerly BCSA) requirements
- Contractor's check list/service report
- Verify
 - Heat exchanger temperature rise
 - o External static pressure (ESP)
 - Temperature set points
 - Blower speed and operation
- Inspect
 - Condensate trap
 - Condensate pump
 - o Neutralize tank
 - Air cleaners
 - o Heat exchanger
- Inspect
 - o Condensate trap
 - o Condensate pump
 - Neutralize tank
 - Heat exchanger
 - Water flow rates
 - Flow balancing
- Verify
 - Water treatment
 - Temperature set points
 - Supply and return water temperatures
 - Make-up water
 - Expansion tank pressure



Line (GAC): G MAINTAIN AND SERVICE GAS-FIRED APPLIANCES AND EQUIPMENT

Competency: G5 Maintain gas-fired refrigeration equipment

Objectives

To be competent in this area, the individual must be able to:

• Describe the maintenance of gas-fired refrigeration equipment.

LEARNING TASKS

- 1. Describe the refrigeration process of gas-fired appliances
- 2. Describe the installation requirements of gasfired refrigeration equipment
- 3. Describe troubleshooting procedures
- 4. Describe burner maintenance procedures

- Terminology
- Adsorption refrigeration
- B.149.1 code requirements
- Manufacturer's documentation
- Leveling
- Air circulation
- Clearances
- Venting requirements
- Heat input
- Air circulation
- Leveling
- Annual maintenance
- Burner cleaning
- Orifice cleaning
- Manifold pressure
- · Gas supply tube cleaning
- Chimney and boiler tube cleaning



Line (GAC): G MAINTAIN AND SERVICE GAS-FIRED APPLIANCES AND EQUIPMENT

Competency: G6 Service fuel/air delivery systems

Objectives

To be competent in this area, the individual must be able to:

• Describe the servicing procedures for fuel/air delivery systems.

LEARNING TASKS

Describe gas regulator troubleshooting procedures

2. Describe gas regulator repair procedures

- Manufacturer's documentation
- Disconnect vent line connection
- Verify regulator performance
 - $\circ \quad Setpoint \\$
 - o Droop
 - o Lock up
- Confirm orifice size
- · Confirm regulator application
- Confirm internal relief operation
- Manufacturer's documentation
- Testing
- Adjustments
- Vent line sizing
- Parts replacement



Line (GAC): G MAINTAIN AND SERVICE GAS-FIRED APPLIANCES AND EQUIPMENT

Competency: G7 Service and repair control systems

Objectives

To be competent in this area, the individual must be able to:

• Describe service and repair procedures for control systems.

LEARNING TASKS

- Describe troubleshooting procedures for flame safe guards
- 2. Describe troubleshooting procedures for combination gas valves

- Cycle appliance
- Confirm control sequence
- Confirm control terminal voltage
- Cycle appliance
- Confirm operation
 - o Pilot
 - Main burner
- Confirm pressure regulation
- Tightness of closure



Line (GAC): G MAINTAIN AND SERVICE GAS-FIRED APPLIANCES AND EQUIPMENT

Competency: G9 Decommission and disconnect gas-fired appliances and equipment

Objectives

2.

To be competent in this area, the individual must be able to:

• Describe the removal of gas-fired appliances.

LEARNING TASKS

Describe the disconnection of appliances and accessories

Describe the removal of gas-fired appliances

- Tools
- Lock out/isolation
- Termination
- Purge
- Check for leaks
- Regulations
- Disposal
- Recycling



Section 4 ASSESSMENT GUIDELINES



Assessment Guidelines

Assessment Guidelines - Level 1

Level 1 Grading Sheet: Subject Competency and Weightings

GASFITTER - CLASS B PROGRAM: **IN-SCHOOL TRAINING:** LEVEL 1 PRACTICAL **THEORY SUBJECT COMPETENCIES** LINE WEIGHTING WEIGHTING **Use Common Occupational Skills** 2% 0% Α В Apply Fundamentals of Gas Utilization 10% 0% C **Apply Electrical Concepts** 33% 0% D Plan Gas-Fired Appliance System Installations 100% 27% E **Install Gas-Fired Systems** 3% 0% F **Commission Gas-Fired Appliances** 0% 25% Total 100% 100% In-school theory / practical subject competency weighting 85% 15% Final in-school mark Apprentices must achieve a minimum 70% for the final in-school mark to IN-SCHOOL % be eligible to write the Gasfitter B Standardized Level exam

In-school Mark Combined theory and practical subject competency multiplied by	80% 20% FINAL%	
Standard Level Exam Mark The exam score is multiplied by		
Final Level Mark		



Assessment Guidelines

Assessment Guidelines - Level 2

Level 2 Grading Sheet: Subject Competency and Weightings

	ROGRAM: GASFITTER - CLASS B N-SCHOOL TRAINING: LEVEL 2		
LINE	SUBJECT COMPETENCIES	THEORY WEIGHTING	PRACTICAL WEIGHTING
A	Use Common Occupational Skills	2%	0%
В	Apply Fundamentals of Gas Utilization	30%	0%
С	Apply Electrical Concepts	20%	5%
D	Plan Gas-Fired Appliance System Installations	22%	5%
Е	Install Gas-Fired Systems	8%	0%
F	Commission Gas-Fired Appliances	12%	90%
G	Maintain and Service Gas-Fired Appliances and Equipment	6%	0%
	Total	100%	100%
In-school theory / practical subject competency weighting		75%	25%
Final in-school mark		IN-SCHOOL %	



Section 5 TRAINING PROVIDER STANDARDS

Training Provider Standards

Facility Requirements

Classroom Area

- Minimum 10 square feet per student
- Comfortable seating and tables suitable for learning
- Compliance with the local and national fire code and occupational safety requirements
- Meets applicable municipal zoning bylaws for technical instruction and education facilities
- Overhead and multimedia projectors with a projection screen
- Whiteboard with marking pens and erasers
- Lighting controls to allow easy visibility of the projection screen while allowing students to take notes
- · Windows must have shades or blinds to adjust sunlight
- Heating/Air conditioning for comfort all year round
- The acoustics in the room must allow the students to be able to hear the instructor

Shop Area

- Minimum 3000 square feet of shop area including a tool crib and work stations
- Minimum 8 foot ceiling height in shop areas
- Minimum 8 foot ceiling in lab areas
- Adequate heating, lighting, ventilation (including make up air), drainage and water supply
- · Refuse and recycling bins for used shop materials
- First-aid equipment
- Shops will support practical requirements as outlined in the program outline
- Shop facilities will support gas fitting practical training

Lab Requirements

• See shop area requirements

Student Facilities

- Adequate eating area as per WorkSafeBC requirements (4.84 OHS Regulation and Guidelines)
- Adequate washroom facilities as per WorkSafeBC requirements (4.84 OHS Regulation and Guidelines)

Instructor's Office Space

- Adequate office space for student consultation
- Desk and filing space
- Computer
- Internet access
- Printer
- Adequate storage facilities for material and training aids
- Access to photocopier
- Telephone



Training Provider Standards

Tools and Equipment

Shop (Facility) Tools

Power Tools

- Air compressor
- Cordless drills
- Mini grinder
- Power drills
- Portable band saw (hack saw)

Cutting and Joining Equipment

- Half round file
- Flaring tools
- Hand operated oiler
- Oxy-acetylene equipment
- Pipe cutter
- Pipe reamer
- Pipe roller
- Testing and Measuring Equipment
 - Nitrogen bottles and regulators
 - Computer
 - Drafting equipment
 - Electronic Flue gas analyzer
 - Electronic leak detector
 - Draft gauge
 - Hand pump and accessories
- Personal Protectice and Safety Equipment
 - Eye wash kit
 - Face shield
 - Fire extinguisher
 - First aid kit
 - Gloves (leather)
- Standard Tools
 - Adjustable wrench
 - Ball-peen hammer

- Power threading machine
- Reciprocating saw
- Rotary hammer
- Task lighting equipment
- Pipe stand
- Pipe threader
- Pipe vise
- Power vise
- Tube bender
- Tube cutter
- Hydrostatic pump and gauge (manual and power)
- Laser level
- Magnahelic gauge
- Manometers (incline, digital and U-tube)
- Measuring tape and markers
- Multimeter
- Hearing protection
- Lock-out devices
- Overalls
- Safety harness, lanyard and life line
- Orifice drill sets
- Pipe wrench



Training Provider Standards

- Combination wrench
- Fuse puller
- Files
- Flashlight
- Hacksaw
- Electrical knock out sets
- Hex Keys (set), metric and imperial
- Step drill bits
- Knife
- Levels
- Nut drivers
- Hoisting, Rigging and Access Tools and Equipment
 - Come-a-longs and Tirfors
 - Ladders
 - Rope/cable
- Student Tools (supplied by student)

Required

- Calculator
- Hard hat
- Safety boots
- Safety goggles/glasses
- Recommended
 - N/A

- Pliers (lineman, needle nose, water pump, channel lock)
- Screwdrivers (complete set)
- Socket set (imperial and metric)
- Striker
- Threading hand dies
- Tin snips (set)
- Wire strippers
- Tri-square
- Wire crimpers
- Wire brushes
- Wire cutters
- Shackles
- Slings and chokers
- Snatch blocks

Training Provider Standards

Reference Materials

Required Reference Materials

- CAN/ CSA B149.1 current
- CAN/ CSA B149.2 current
- CAN/ CSA C22.1 current
- Safety Standards General Regulation
- Gas Safety Regulation

Recommended Resources

- CSA Gas Trade Training Modules, ISBN 978-1-4883-0127-8
- Low Pressure Boilers, Frederick M. Steingrass, Daryl R. Walker, American Technical Publishers, ISBN 978-0-8269-4365-1
- High Pressure Boilers, Frederick M. Steingrass, Harold J. Frost, Daryl R. Walker, American Technical Publishers, ISBN 978-0-8269-4315-6
- IPT's Pipe Trades Handbook, ISBN 978-0-920855-18-8
- IPT's Guide to Blueprint Interpretation, ISBN: 978-0-920855-42-3
- CAN/ CSA B.214 Installation of Hydronic Heating Systems
- Modern Hydronic Heating John Seigenthaler, ISBN
- Fundamentals of Gas Utilization John Dutton, ISBN 978-0-9198-5235-8
- Design of Fluid Systems Spirax Sarco, ISBN
- Electricity & Controls for HVAC/R Herman/Sparkman, ISBN 978-1133-2782-07

Suggested Texts/Websites

- Technical Safety BC (formally known as BC Safety Authority), www.technicalsafetybc.ca
- TECA, Thermal Environmental Comfort Association, www.teca.ca
- SkilledTradesBC <u>www.skilledtradesbc.ca</u>
- CSA, www.csagroup.org
- Red Seal, www.red-seal.ca
- WorkSafeBC, <u>www.worksafebc.com</u>

NOTE:

This list of Reference Materials is for training providers. Apprentices should contact their preferred training provider for a list of recommended or required texts for this program.

Training Provider Standards

Instructor Requirements

Occupation Qualification

All current Gasfitter - Class B instructors must possess one of the following:

• SkilledTradesBC Gasfitter - Class B Certificate of Qualification (C of Q) with Interprovincial Red Seal endorsement

OR

 SkilledTradesBC Gasfitter - Class A Certificate of Qualification (C of Q) with Interprovincial Red Seal endorsement

Work Experience

A minimum of 5 years' experience working in the industry as a Class B Gasfitter. This experience requirement may be varied based on:

- Type of experience and scope of exposure to the industry
- Other related credentials
- Specialized experience

Instructional Experience and Education

It is preferred that the instructor also possesses one of the following:

- Instructor Diploma or equivalent
- Bachelor's Degree in Education
- Master's Degree in Education





Appendices

Appendix A

Required Tools and Equipment

(to be used in coordination with the program Tools and Equipment list beginning on page 117

Level One (Class B) Apprenticeship

- 1 threading machine (power drive with threading attachment) for every 4 students
- 1 oxy/acetylene cutting outfit for every 8 students
- 1 fuel/air brazing unti for every 4 students
- 1 flaring tool for every 8 students
- 1 tubing bender for every 8 students

Level Two (Class B) Apprenticeship

- 1 multimeter for every 2 students
- 1 flue gas analyzer capable of measuring CO₂, CO, O₂, stack temperature and excess air for every 8 students
- 1 liquid filled manometer for every 4 students
- 1 digital manometer for every 4 students
- 1 incline manometer for every 16 students
- · Necessary hand and power tools to service furnaces, boilers and domestic water heaters
- 1 forced-air furnace for every 4 students
- 1 hot water boiler for every 4 students
- 1 tankless water heater for every 8 students
- 1 storage type water heater for every 8 students1 residential range for every 16 students
- 1 residential dryer for every 16 students
- 1 unit heater for every 16 students
- All appliances to have an input of 120 kW or less



Appendix B Glossary of Acronyms

AHJ Authority having jurisdiction

ANSI American National Standards Institute
ASME American Society of Mechanical Engineers
ASOPE American Society of Power Engineers

AST Aboveground storage tank

ASTM American Society of Testing and Materials

BCSA British Columbia Safety Authority

BHP Boiler horse power

Btuh British thermal units per hour

CAPS Combustion Air Proving Switch
CEC Canadian Electrical Code

CEMS Continuous emissions monitoring system

CPVC Chlorinated polyvinyl chloride
CSA Canadian Standards Association
CSST Corrugated Stainless Steel Tubing

DFMA Direct-Fired Make-up Air

ECM Electronically commutated motors

ESP External static pressure
EXV Electronic expansion valve

FGR Flue gas recirculation

HGPS High gas pressure switch
HMI Human-machine interface
HRT Horizontal return tubular (boiler)

ICI Industrial, commercial and institutional

IR Infrared

ISO International Organization for Standardization

kW kilowatts

LAER Lowest achievable emission rate

LEED Leadership in Energy and Environmental Design

LGPSLow gas pressure switchLONLocal operation networkLP GasLiquified Petroleum Gas

mA milliamps

MAWP Maximum allowable working pressure

MCC Motor control centre

MTFI Mainflame Trial For Ignition

mV millivolts

MSDS Material safety data sheet MSW Municipal solid waste

NAAQS National Ambient Air Quality Standards
NAPE National Association of Power Engineers

NBC National Building Code

NEMA National Electrical Manufacturer's Association



NFPA National Fire Protection Association
NSPS New Source Performance Standards
NRR Noise reduction rating number

OH&S Occupational Health and Safety
OS&Y Outside stem and yoke (valve)

PLC Programmable logic controller
PPE Personal protective equipment
PRV Pressure reducing valve

PRV Pressure reducing valve
PTFI Pilot trial for ignition

PVC Programmable logic controller

RPM Revolutions per minute

RTD Resistance temperature detector

SCR Selective catalytic reduction

TDG Transportation of dangerous goods
TXV Thermostatic expansion valve

UL Underwriters Laboratories

ULC Underwriters Laboratories of Canada

UST Underground storage tank

VFD Variable frequency drive VSD Variable speed drive

WHMIS Workplace Hazardous Materials Information System



Appendix C Previous Contributors

The Program Outline was prepared with the advice and direction of an industry steering committee convened initially by the Construction Industry Training Organization (CITO). Members included:

- Rob Bradbury
- Gary Eamor
- Jamie Good
- · Sedwend Sandhu
- Gord Schlechtleipner
- Brian Sweet
- Larry Wear
- Brian Zinn

Industry Subject Matter Experts retained to assist in the development of the Program Outline (2012):

- Rick Vanier
- Rob Bradbury
- Brian Sweet
- Gary Eamor